

2014 Fall

Today's date: Mon, 11 Aug 2014
Comparable date: Mon, 12 Aug 2013
Previous week date: Mon, 04 Aug 2014

This report is only concerned with students enrolled in and courses offering college credit for the current data.

Note: this document is for internal use only.

Quick Enrollment Summary



Days to start of term: 2

Contact

Questions and comments may be directed to the ECC IR department at <u>institutionalresearch@eastcentral.edu</u>, or you may call **Bethany Lohden**, Director of Institutional Research, Assessment and Planning, on 6503.



1. Enrollment

1.1. Total Enrollment

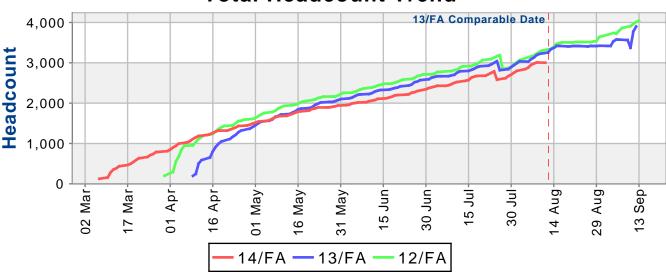
Headcount Credits

	Total		Total
14/FA	3003	14/FA	32260
13/FA	3256	13/FA	34811
+/- DIFF	-253	+/- DIFF	-2550
% DIFF	-7.8%	% DIFF	-7.3%
% PW	5.6%	% PW	5.3%

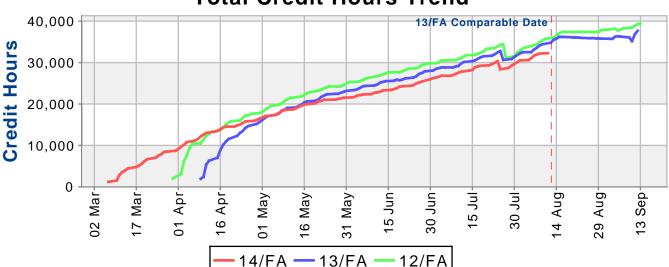
Q. If there are 100 days to go to the start of term and we have enrolled 950 students how do we determine if we are up or down compared to last year?

A. We look to see how many students we enrolled on the 100th day from the start of the same semester last year. This date will be the comparable date. However, if we started enrolling much earlier this semester than last, and a comparable date cannot be





Total Credit Hours Trend



1.2. FTE

FTE

	FTE
14/FA	2151
13/FA	2321
+/- DIFF	-170
% DIFF	-7.3%
% PW	5.3%

FTE: (Full-time Equivalency) Calculated by dividing total credit hours by 15.

1.3. Day & Evening

Headcount Credits

	Day	Night	Both		Day	Night	Both
14/FA	1853	300	850	14/FA	20684	2122	9454
13/FA	1811	402	1043	13/FA	20130	2688	11992
+/- DIFF	42	-102	-193	+/- DIFF	554	-566	-2538
% DIFF	2.3%	-25.4%	-18.5%	% DIFF	2.8%	-21.1%	-21.2%
% PW	4.3%	9.1%	7.2%	% PW	4.0%	8.7%	7.6%

Day: Student's courses all start between anytime A.M. & 4:59 P.M.

Evening: Student's courses all start between 5:00 P.M & 11:59 P.M.

Both: A combination of day, evening and other classes like arranged ones. Also includes web-based learning.

1.4. Enrollment Status

Headcount Credits

	Full Time	Part Time		Full Time	Part Time
14/FA	1694	1309	14/FA	22887	9374
13/FA	1891	1365	13/FA	25434	9376
+/- DIFF	-197	-56	+/- DIFF	-2548	-3
% DIFF	-10.4%	-4.1%	% DIFF	-10.0%	-0.0%
% PW	6.5%	4.4%	% PW	6.3%	3.1%

Full-Time: 12 or more hours; Part-Time: Less than 12 hours

1.5. Paid Status

Headcount Credits

	FT Paid	FT Not Paid	PT Paid	PT Not Paid		FT Paid	FT Not Paid	PT Paid	PT Not Paid
14/FA	1681	13	1294	15	14/FA	22726	161	9278	96
13/FA	1882	9	1355	10	13/FA	25316	119	9308	69
+/- DIFF	-201	4	-61	5	+/- DIFF	-2590	42	-30	27
% DIFF	-10.7%	44.4%	-4.5%	50.0%	% DIFF	-10.2%	35.3%	-0.3%	39.1%
% PW	6.9%	-31.6%	6.9%	-65.1%	% PW	6.7%	-34.3%	5.4%	-66.8%

FT: Full-Time; PT: Part-Time



2. Student Types

2.1. Enrollment by Student Type

Headcount

	14/FA	13/FA	+/- DIFF	% DIFF	% PW
Dual Credit*	0	0	0	No data	No data
Dual Tech Credit*	0	0	0	No data	No data
First Time	787	847	-60	-7.1%	4.1%
Transfer	221	222	-1	-0.5%	12.2%
Continuing	1635	1831	-196	-10.7%	4.5%
Returning	360	356	4	1.1%	9.8%
Total	3003	3256	-253	-7.8%	

Credits

	14/FA	13/FA	+/- DIFF	% DIFF	% PW
Dual Credit*	0	0	0	No data	No data
Dual Tech Credit*	0	0	0	No data	No data
First Time	9739	10437	-698	-6.7%	3.8%
Transfer	2308	2334	-26	-1.1%	12.1%
Continuing	17090	19049	-1960	-10.3%	4.5%
Returning	3122	2990	132	4.4%	10.0%
Total	32259	34810	-2551	-7.3%	

^{*}Due to the constraints of the above table (see note below), please refer to Section 2.3 for a true representation of dual credit and dual tech credit data.

Note each student type is mutally exclusive of all others; e.g, a dual credit will only be counted in the dual credit category even though the student may also be taking a dual tech credit course.

First Time: Students enrolling in classes for the first time at ECC.

Transfer: Students transfering for the first time to ECC.

Continuing: Students who were enrolled in the previous Spring term and who have returned to take classes this term. Returning: Former ECC students who were not enrolled in the previous Spring term, but who have enrolled in classes this term.

2.2. First Time Degree Seeking Students

Headcount

	First Time Degree Seekers
14/FA	744
13/FA	788
+/- DIFF	-44
% DIFF	-5.6%
% PW	4.1%

To be considered a first time degree seeking student a person must meet the following criteria:

- 1. ECC is the first college they have attended since graduating from high school.
- 2. Current term is their first at ECC after high school graduation. However if it is the Fall term and the student attended the college in the summer of that year then they are still considered 'first time'.
- 3. The student is enrolled in a program that will lead to an award of a certificate or a degree.



2.3. Dual Credit

Headcount

	14/FA	13/FA	+/- DIFF	% DIFF	% PW
Bourbon	0	0	0	No data	No data
Union	0	0	0	No data	No data
Washington	0	0	0	No data	No data
Steelville	0	0	0	No data	No data
Owensville	0	0	0	No data	No data
New Haven	0	0	0	No data	No data
Rolla	0	0	0	No data	No data
Hermann	0	0	0	No data	No data
Sullivan	0	0	0	No data	No data
St Francis	0	0	0	No data	No data
St Clair	0	0	0	No data	No data
Belle	0	0	0	No data	No data
Cuba	0	0	0	No data	No data
Viburnum	0	0	0	No data	No data
Linn	0	0	0	No data	No data
Dual Tech Credit	0	0	0	No data	No data
Pacific	0	0	0	No data	No data
Total	0	0	0	No data	

Credits

	14/FA	13/FA	+/- DIFF	% DIFF	% PW
Bourbon	0	0	0	No data	No data
Union	0	0	0	No data	No data
Washington	0	0	0	No data	No data
Steelville	0	0	0	No data	No data
Owensville	0	0	0	No data	No data
New Haven	0	0	0	No data	No data
Rolla	0	0	0	No data	No data
Hermann	0	0	0	No data	No data
Sullivan	0	0	0	No data	No data
St Francis	0	0	0	No data	No data
St Clair	0	0	0	No data	No data
Belle	0	0	0	No data	No data
Cuba	0	0	0	No data	No data
Viburnum	0	0	0	No data	No data
Linn	0	0	0	No data	No data
Dual Tech Credit	0	0	0	No data	No data
Pacific	0	0	0	No data	No data
Total	0	0	0	No data	



3. Locations

3.1. Distance Learning

Headcount Credits

	14/FA	13/FA	+/- DIFF	% DIFF	% PW		14/FA		+/- DIFF	% DIFF	% PW
Web Online	684	742	-58	-7.8%	3.5%	Web Online	3019	2952	67	2.3%	3.1%
Web Hybrid	470	524	-54	-10.3%	4.0%	Web Hybrid	1493	1863	-370	-19.9%	4.7%
Web Enhanced	2397	2640	-243	-9.2%	5.4%	Web Enhanced	15820	17543	-1723	-9.8%	5.6%
ITV	8	49	-41	-83.7%	14.3%	ITV	32	153	-121	-79.1%	14.3%

ITV: Instructional Television.

3.2. Campus Enrollment - With ITV Enrollment Data

Headcount Credits

	14/FA	13/FA	+/- DIFF	% DIFF	% PW		14/FA	13/FA	+/- DIFF	% DIFF	% PW
Sullivan	101	205	-104	-50.7%	17.4%	Sullivan	639	1300	-661	-50.8%	18.1%
Washington	218	282	-64	-22.7%	1.9%	Washington	1434	1603	-169	-10.5%	8.0%
Rolla	566	638	-72	-11.3%	5.6%	Rolla	5473	6088	-615	-10.1%	5.6%
Warrenton	0	14	-14	- 100.0 %	No data	Warrenton	0	45	-45	- 100.0 %	No data
Main Campus	2160	2348	-188	-8.0%	5.1%	Main Campus	21695	22879	-1184	-5.2%	5.1%

3.3. Student Location

Headcount

	Indistrict	Out of District	Out of State	International
14/FA	1804	1167	20	12
13/FA	1994	1242	8	12
+/- DIFF	-190	-75	12	0
% DIFF	-9.5%	-6.0%	150.0%	0.0%
% PW	5.7%	4.8%	42.9%	20.0%



5. Programs

5.1. Programs

Headcount

	AA	AAT	AFA	AAS	AS	AC	SP	Visiting Student	Non Degree	Unkn
14/FA	1307	139	28	1263	95	81	4	39	40	27
13/FA	1382	172	34	1398	104	62	9	45	34	17
+/- DIFF	-75	-33	-6	-135	-9	19	-5	-6	6	10
% DIFF	-5.4%	-19.2%	-17.6%	-9.7%	-8.7%	30.6%	-55.6%	-13.3%	17.6%	58.8%
% PW	5.2%	0.7%	7.7%	5.2%	5.6%	6.6%	0.0%	11.4%	29.0%	8.0%

Students classed as preadvisement are included in the unknown count.

As a student can be enrolled in more than one program at any time, all active programs are counted for a student.

5.2. Majors

Headcount

	General	Career / Technical	Other
14/FA	1569	1348	149
13/FA	1692	1469	116
+/- DIFF	-123	-121	33
% DIFF	-7.3%	-8.2%	28.4%
% PW	4.9%	5.2%	10.4%

As a student can be enrolled in more than one program at any time, all active programs are counted for a student.

5.3. Top 10 Programs

Headcount

	14/FA
AA.GENERALSTUDIES	661
NURSING(AAS)	413
TEACHING.AAT	139
AA.BUSINESS	134
AA.PSYCHOLOGY	112
PREENGINEERING	95
HEALTHINFOMGT(AAS)	87
NURSING1+1(AAS)	79
BUSMGT(AAS)	71
AA.HEALTHSCIENCE	68



6. Student Demographics

6.1. Student Class

Headcount Credits

	Freshman	Sophomore	Other		Freshman	Sophomore	Other
14/FA	1702	1017	284	14/FA	19118	10704	2438
13/FA	1846	1104	306	13/FA	20616	11593	2602
+/- DIFF	-144	-87	-22	+/- DIFF	-1498	-889	-164
% DIFF	-7.8%	-7.9%	-7.2%	% DIFF	-7.3%	-7.7%	-6.3%
% PW	6.0%	5.3%	3.6%	% PW	5.3%	5.5%	4.5%

Freshman: Less than 30 accumulated credit hours Sophomore: Between 30 and 69 credit hours inclusively

Other: More than 69 accumulated credit hours

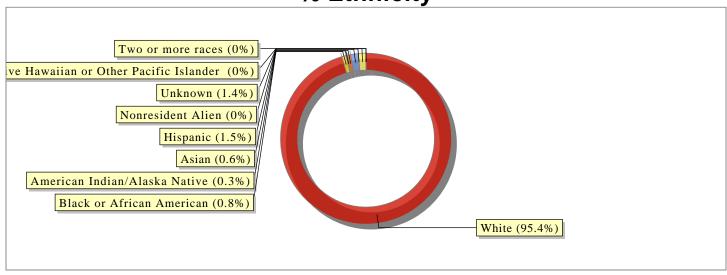
6.2. Race & Ethnicity

Headcount

	14/FA	13/FA	+/- DIFF	% DIFF	% PW
White	2866	3129	-263	-8.4%	5.6%
Black or African American	24	20	4	20.0%	-14.3%
American Indian/Alaska Native	8	8	0	0.0%	0.0%
Asian	18	18	0	0.0%	12.5%
Hispanic	44	35	9	25.7%	15.8%
Two or more races	0	0	0	No data	No data
Native Hawaiian or Other Pacific Islander	0	0	0	No data	No data
Nonresident Alien	0	0	0	No data	No data
Unknown	43	46	-3	-6.5%	4.9%

Race/Ethnicity are now being reported using new U.S. Department of Education categories

% Ethnicity

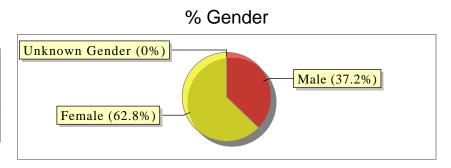




6.3. Male and Female

Headcount

	Male	Female	Unknown Gender
14/FA	1117	1886	0
13/FA	1162	2094	0
+/- DIFF	-45	-208	0
% DIFF	-3.9%	-9.9%	No data
% PW	7.2%	4.6%	No data

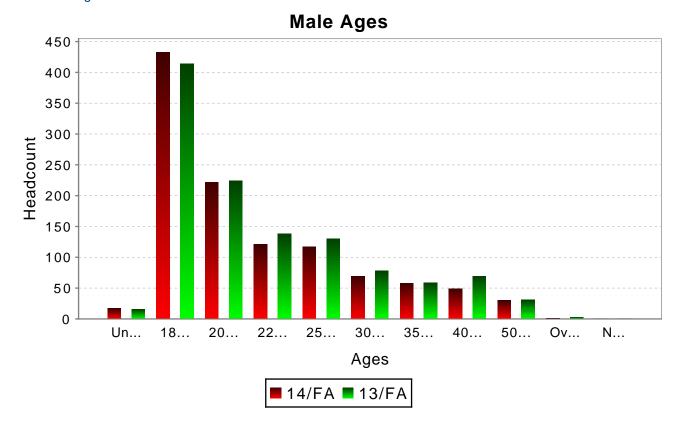


6.4. Male Age Ranges

Headcount

	Under 18	18 - 19	20 - 21	22 - 24	25 - 29	30 - 34	35 - 39	40 - 49	50 - 64	Over 64	Not Known
14/FA	17	433	222	121	117	69	58	49	30	1	0
13/FA	16	414	224	138	130	78	59	69	31	3	0
+/- DIFF	1	19	-2	-17	-13	-9	-1	-20	-1	-2	0
% DIFF	6.2%	4.6%	-0.9%	-12.3%	-10.0%	-11.5%	-1.7%	-29.0%	-3.2%	-66.7%	No data
% PW	13.3%	2.9%	12.1%	7.1%	7.3%	3.0%	11.5%	22.5%	15.4%	0.0%	No data

Mean Male Age: 24





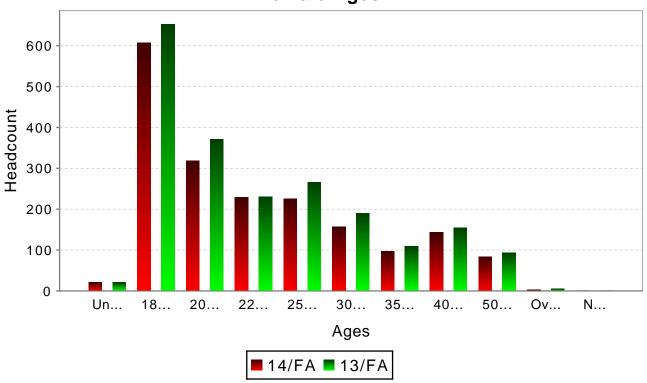
6.5. Female Age Ranges

Female Ages

	Under 18	18 - 19	20 - 21	22 - 24	25 - 29	30 - 34	35 - 39	40 - 49	50 - 64	Over 64	Not Known
14/FA	21	607	319	229	226	157	97	143	84	3	0
13/FA	21	653	371	231	266	190	109	154	94	5	0
+/- DIFF	0	-46	-52	-2	-40	-33	-12	-11	-10	-2	0
% DIFF	0.0%	-7.0%	-14.0%	-0.9%	-15.0%	-17.4%	-11.0%	-7.1%	-10.6%	-40.0%	No data
% PW	-4.5%	2.9%	6.3%	5.0%	3.7%	7.5%	10.2%	4.4%	3.7%	0.0%	No data

Mean Female Age: 26





6.6. Student Age Statistics

Mean Student Age: 25

6.7. Senior Citizens

Headcount

	Senior Citizens
14/FA	2
13/FA	6
+/- DIFF	-4
% DIFF	-66.7%
% PW	0.0%