

2014 Fall

Today's date: Mon, 25 Aug 2014
Comparable date: Mon, 26 Aug 2013
Previous week date: Mon, 18 Aug 2014

This report is only concerned with students enrolled in and courses offering college credit for the current data.

Note: this document is for internal use only.

Quick Enrollment Summary



Days from start of term: 12

Contact

Questions and comments may be directed to the ECC IR department at <u>institutionalresearch@eastcentral.edu</u>, or you may call **Bethany Lohden**, Director of Institutional Research, Assessment and Planning, on 6503.



1. Enrollment

1.1. Total Enrollment

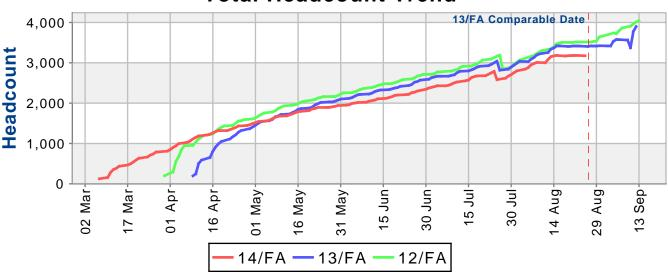
Headcount Credits

	Total		Total
14/FA	3175	14/FA	33680
13/FA	3405	13/FA	35882
+/- DIFF	-230	+/- DIFF	-2202
% DIFF	-6.8%	% DIFF	-6.1%
% PW	0.2%	% PW	-0.3%

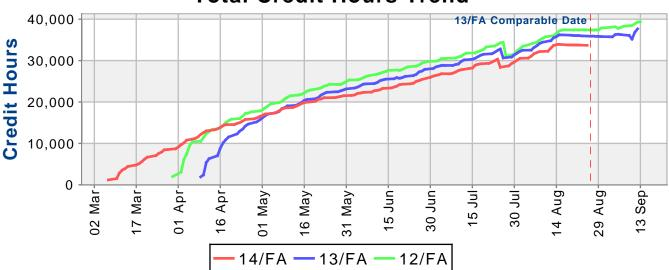
Q. If there are 100 days to go to the start of term and we have enrolled 950 students how do we determine if we are up or down compared to last year?

A. We look to see how many students we enrolled on the 100th day from the start of the same semester last year. This date will be the comparable date. However, if we started enrolling much earlier this semester than last, and a comparable date cannot be





Total Credit Hours Trend



1.2. FTE

FTE

	FTE
14/FA	2245
13/FA	2392
+/- DIFF	-147
% DIFF	-6.1%
% PW	-0.3%

FTE: (Full-time Equivalency) Calculated by dividing total credit hours by 15.

1.3. Day & Evening

Headcount Credits

	Day	Night	Both		Day	Night	Both
14/FA	1936	333	906	14/FA	21487	2294	9899
13/FA	1896	419	1090	13/FA	20722	2754	12406
+/- DIFF	40	-86	-184	+/- DIFF	765	-460	-2506
% DIFF	2.1%	-20.5%	-16.9%	% DIFF	3.7%	-16.7%	-20.2%
% PW	0.3%	-0.6%	0.4%	% PW	-0.1%	-1.7%	-0.4%

Day: Student's courses all start between anytime A.M. & 4:59 P.M.

Evening: Student's courses all start between 5:00 P.M & 11:59 P.M.

Both: A combination of day, evening and other classes like arranged ones. Also includes web-based learning.

1.4. Enrollment Status

Headcount Credits

	Full Time	Part Time		Full Time	Part Time
14/FA	1754	1421	14/FA	23726	9954
13/FA	1923	1482	13/FA	25838	10044
+/- DIFF	-169	-61	+/- DIFF	-2112	-90
% DIFF	-8.8%	-4.1%	% DIFF	-8.2%	-0.9%
% PW	-1.4%	2.3%	% PW	-1.4%	2.3%

Full-Time: 12 or more hours; Part-Time: Less than 12 hours

1.5. Paid Status

Headcount Credits

	FT Paid	FT Not Paid	PT Paid	PT Not Paid		FT Paid	FT Not Paid	PT Paid	PT Not Paid
14/FA	1754	0	1420	1	14/FA	23726	0	9950	4
13/FA	1923	0	1482	0	13/FA	25838	0	10044	0
+/- DIFF	-169	0	-62	1	+/- DIFF	-2112	0	-94	4
% DIFF	-8.8%	No data	-4.2%	No data	% DIFF	-8.2%	No data	-0.9%	No data
% PW	-1.2%	-100.0%	2.7%	-85.7%	% PW	-1.1%	-100.0%	2.7%	-91.5%

FT: Full-Time; PT: Part-Time



2. Student Types

2.1. Enrollment by Student Type

Headcount

	14/FA	13/FA	+/- DIFF	% DIFF	% PW
Dual Credit*	0	0	0	No data	No data
Dual Tech Credit*	1	0	1	No data	No data
First Time	829	880	-51	-5.8%	-0.7%
Transfer	257	239	18	7.5%	1.2%
Continuing	1700	1905	-205	-10.8%	0.4%
Returning	388	381	7	1.8%	0.8%
Total	3175	3405	-230	-6.8%	

Credits

	14/FA 13/F <i>A</i>		+/- DIFF	% DIFF	% PW
Dual Credit*	0	0	0	No data	No data
Dual Tech Credit*	18	0	18	No data	No data
First Time	10068	10713	-645	-6.0%	-1.3%
Transfer	2632	2457	175	7.1%	0.5%
		2 107	175	7.170	0.0
Continuing	17714	19560	-1846	-9.4%	0.0%
Continuing Returning					

^{*}Due to the constraints of the above table (see note below), please refer to Section 2.3 for a true representation of dual credit and dual tech credit data.

Note each student type is mutally exclusive of all others; e.g, a dual credit will only be counted in the dual credit category even though the student may also be taking a dual tech credit course.

First Time: Students enrolling in classes for the first time at ECC.

Transfer: Students transfering for the first time to ECC.

Continuing: Students who were enrolled in the previous Spring term and who have returned to take classes this term. Returning: Former ECC students who were not enrolled in the previous Spring term, but who have enrolled in classes this term.

2.2. First Time Degree Seeking Students

Headcount

	First Time Degree Seekers
14/FA	784
13/FA	825
+/- DIFF	-41
% DIFF	-5.0%
% PW	-0.5%

To be considered a first time degree seeking student a person must meet the following criteria:

- 1. ECC is the first college they have attended since graduating from high school.
- 2. Current term is their first at ECC after high school graduation. However if it is the Fall term and the student attended the college in the summer of that year then they are still considered 'first time'.
- 3. The student is enrolled in a program that will lead to an award of a certificate or a degree.



2.3. Dual Credit

Headcount

	14/FA	13/FA	+/- DIFF	% DIFF	% PW
Bourbon	0	0	0	No data	No data
Union	0	0	0	No data	No data
Washington	0	0	0	No data	No data
Steelville	0	0	0	No data	No data
Owensville	0	0	0	No data	No data
New Haven	0	0	0	No data	No data
Rolla	0	0	0	No data	No data
Hermann	0	0	0	No data	No data
Sullivan	0	0	0	No data	No data
St Francis	0	0	0	No data	No data
St Clair	0	0	0	No data	No data
Belle	0	0	0	No data	No data
Cuba	0	0	0	No data	No data
Viburnum	0	0	0	No data	No data
Linn	0	0	0	No data	No data
Dual Tech Credit	1	0	1	No data	No data
Pacific	0	0	0	No data	No data
Total	1	0	1	No data	

Credits

	14/FA	13/FA	+/- DIFF	% DIFF	% PW
Bourbon	0	0	0	No data	No data
Union	0	0	0	No data	No data
Washington	0	0	0	No data	No data
Steelville	0	0	0	No data	No data
Owensville	0	0	0	No data	No data
New Haven	0	0	0	No data	No data
Rolla	0	0	0	No data	No data
Hermann	0	0	0	No data	No data
Sullivan	0	0	0	No data	No data
St Francis	0	0	0	No data	No data
St Clair	0	0	0	No data	No data
Belle	0	0	0	No data	No data
Cuba	0	0	0	No data	No data
Viburnum	0	0	0	No data	No data
Linn	0	0	0	No data	No data
Dual Tech Credit	3	0	3	No data	No data
Pacific	0	0	0	No data	No data
Total	3	0	3	No data	



3. Locations

3.1. Distance Learning

Headcount Credits

	14/FA	13/FA	+/- DIFF	% DIFF	% PW		14/FA	13/FA		% DIFF	% PW
Web Online	705	747	-42	-5.6%	0.0%	Web Online	3095	2925	170	5.8%	0.4%
Web Hybrid	480	546	-66	-12.1%	-0.4%	Web Hybrid	1515	1925	-410	-21.3%	-0.3%
Web Enhanced	2501	2738	-237	-8.7%	-0.3%	Web Enhanced	16360	17836	-1476	-8.3%	-0.9%
ITV	10	53	-43	-81.1%	0.0%	ITV	40	165	-125	-75.8%	0.0%

ITV: Instructional Television.

3.2. Campus Enrollment - With ITV Enrollment Data

Headcount Credits

	14/FA	13/FA	+/- DIFF	% DIFF	% PW		14/FA	13/FA	+/- DIFF	% DIFF	% PW
Sullivan	110	207	-97	-46.9%	1.9%	Sullivan	694	1299	-605	-46.6%	2.2%
Washington	242	296	-54	-18.2%	1.7%	Washington	1587	1686	-99	-5.9%	2.0%
Rolla	610	677	-67	-9.9%	0.8%	Rolla	5897	6364	-467	-7.3%	1.0%
Warrenton	0	17	-17	- 100.0 %	No data	Warrenton	0	54	-54	- 100.0 %	No data
Main Campus	2248	2428	-180	-7.4%	-0.7%	Main Campus	22400	23544	-1144	-4.9%	-1.0%

3.3. Student Location

Headcount

	Indistrict	Out of District	Out of State	International
14/FA	1900	1240	21	14
13/FA	2082	1301	9	13
+/- DIFF	-182	-61	12	1
% DIFF	-8.7%	-4.7%	133.3%	7.7%
% PW	0.2%	0.3%	0.0%	-6.7%



5. Programs

5.1. Programs

Headcount

	AA	AAT	AFA	AAS	AS	AC	SP	Visiting Student	Non Degree	Unkn
14/FA	1381	146	31	1322	99	91	5	47	49	25
13/FA	1465	174	35	1441	105	73	9	53	42	12
+/- DIFF	-84	-28	-4	-119	-6	18	-4	-6	7	13
% DIFF	-5.7%	-16.1%	-11.4%	-8.3%	-5.7%	24.7%	-44.4%	-11.3%	16.7%	108.3%
% PW	-0.1%	-0.7%	3.3%	0.3%	1.0%	3.4%	25.0%	2.2%	0.0%	-10.7%

Students classed as preadvisement are included in the unknown count.

As a student can be enrolled in more than one program at any time, all active programs are counted for a student.

5.2. Majors

Headcount

	General	Career / Technical	Other
14/FA	1657	1418	166
13/FA	1779	1523	133
+/- DIFF	-122	-105	33
% DIFF	-6.9%	-6.9%	24.8%
% PW	0.0%	0.6%	-1.2%

As a student can be enrolled in more than one program at any time, all active programs are counted for a student.

5.3. Top 10 Programs

Headcount

	14/FA
AA.GENERALSTUDIES	702
NURSING(AAS)	429
TEACHING.AAT	146
AA.BUSINESS	137
AA.PSYCHOLOGY	119
PREENGINEERING	99
HEALTHINFOMGT(AAS)	90
NURSING1+1(AAS)	79
BUSMGT(AAS)	77
EMT-PARA(AAS)	74



6. Student Demographics

6.1. Student Class

Headcount Credits

	Freshman	Sophomore	Other		Freshman	Sophomore	Other
14/FA	1807	1062	306	14/FA	19950	11104	2626
13/FA	1921	1158	326	13/FA	21166	11944	2771
+/- DIFF	-114	-96	-20	+/- DIFF	-1216	-841	-145
% DIFF	-5.9%	-8.3%	-6.1%	% DIFF	-5.7%	-7.0%	-5.2%
% PW	-0.2%	0.4%	2.3%	% PW	-1.0%	-0.0%	3.7%

Freshman: Less than 30 accumulated credit hours Sophomore: Between 30 and 69 credit hours inclusively

Other: More than 69 accumulated credit hours

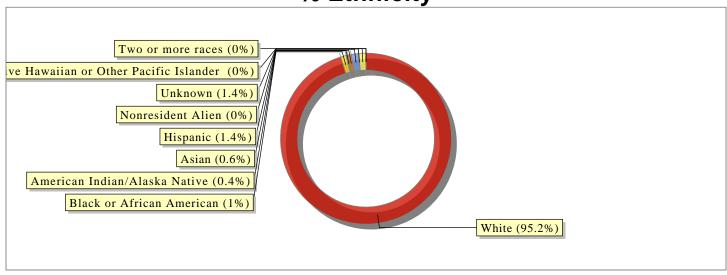
6.2. Race & Ethnicity

Headcount

	14/FA	13/FA	+/- DIFF	% DIFF	% PW
White	3023	3268	-245	-7.5%	0.2%
Black or African American	33	20	13	65.0%	3.1%
American Indian/Alaska Native	12	9	3	33.3%	9.1%
Asian	19	19	0	0.0%	-5.0%
Hispanic	45	40	5	12.5%	0.0%
Two or more races	0	0	0	No data	No data
Native Hawaiian or Other Pacific Islander	0	0	0	No data	No data
Nonresident Alien	0	0	0	No data	No data
Unknown	43	49	-6	-12.2%	-2.3%

Race/Ethnicity are now being reported using new U.S. Department of Education categories

% Ethnicity

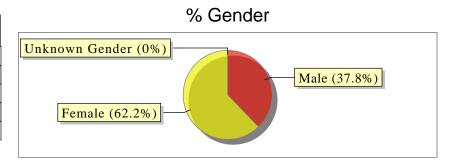




6.3. Male and Female

Headcount

	Male	Female	Unknown Gender
14/FA	1200	1975	0
13/FA	1257	2148	0
+/- DIFF	-57	-173	0
% DIFF	-4.5%	-8.1%	No data
% PW	0.8%	-0.1%	No data



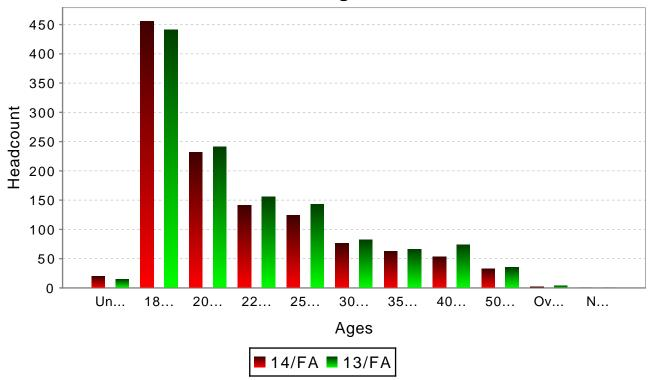
6.4. Male Age Ranges

Headcount

	Under 18	18 - 19	20 - 21	22 - 24	25 - 29	30 - 34	35 - 39	40 - 49	50 - 64	Over 64	Not Known
14/FA	20	456	232	141	124	76	63	53	33	2	0
13/FA	15	441	241	156	143	82	66	74	35	4	0
+/- DIFF	5	15	-9	-15	-19	-6	-3	-21	-2	-2	0
% DIFF	33.3%	3.4%	-3.7%	-9.6%	-13.3%	-7.3%	-4.5%	-28.4%	-5.7%	-50.0%	No data
% PW	5.3%	0.0%	0.4%	2.2%	-0.8%	1.3%	3.3%	1.9%	3.1%	0.0%	No data

Mean Male Age: 24







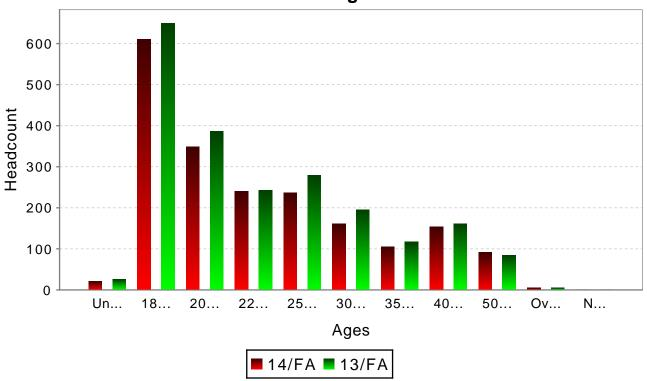
6.5. Female Age Ranges

Female Ages

	Under 18	18 - 19	20 - 21	22 - 24	25 - 29	30 - 34	35 - 39	40 - 49	50 - 64	Over 64	Not Known
14/FA	21	611	349	240	237	161	105	154	92	5	0
13/FA	26	650	387	243	279	195	117	161	85	5	0
+/- DIFF	-5	-39	-38	-3	-42	-34	-12	-7	7	0	0
% DIFF	-19.2%	-6.0%	-9.8%	-1.2%	-15.1%	-17.4%	-10.3%	-4.3%	8.2%	0.0%	No data
% PW	0.0%	-1.3%	0.6%	0.4%	0.9%	-1.2%	4.0%	-1.3%	1.1%	0.0%	No data

Mean Female Age: 26





6.6. Student Age Statistics

Mean Student Age: 25

6.7. Senior Citizens

Headcount

	Senior Citizens
14/FA	0
13/FA	6
+/- DIFF	-6
% DIFF	-100.0%
% PW	No data