

2007 Fall Census Enrollment Report

Today's date: Tue, 18 Sept 2007 Comparable date: Tue, 19 Sept 2006

This report is only concerned with students enrolled in and courses offering college credit for the current data.

1.1. Total Enrollment

Headcount Credits

	Total		Total
07/FA	3604	07/FA	32677
06/FA	3474	06/FA	32046
+/- DIFF	130	+/- DIFF	631
% DIFF	3.7%	% DIFF	2.0%

1.2. FTE

FTE

	FTE
07/FA	2178
06/FA	2136
+/- DIFF	42
% DIFF	2.0%

FTE: (Full-time Equivalency) Calculated by dividing total credit hours by 15.

1.3. Day & Evening

Headcount Credits

	Day	Night	Both		Day	Night	Both
07/FA	1717	573	1314	07/FA	16100	3868	12708
06/FA	1582	593	1299	06/FA	15281	3962	12802
+/- DIFF	135	-20	15	+/- DIFF	820	-94	-94
% DIFF	8.5%	-3.4%	1.2%	% DIFF	5.4%	-2.4%	-0.7%

Day: Student's courses are all between anytime A.M. & 4:59 P.M. Evening: Student's courses are all between 5:00 P.M & 11:59 P.M. Both: Student's courses are a combination of day and evening.

1.4. Enrollment Status

Headcount Credits

	Full Time	Part Time		Full Time	Part Time
07/FA	1549	2055	07/FA	21109	11568
06/FA	1560	1914	06/FA	21437	10609
+/- DIFF	-11	141	+/- DIFF	-328	959
% DIFF	-0.7%	7.4%	% DIFF	-1.5%	9.0%

Full-Time: 12 or more hours (in the summer it is 6 hours or more). Part-Time: Less than 12 hours (in the summer it is less than 6 hours).



2. Locations

2.1. Distance Learning

Headcount Credits

	Web	ITV	TeleWeb		Web	ITV	TeleWeb
07/FA	387	102	26	07/FA	1472	356	78
06/FA	411	156	47	06/FA	1625	632	141
+/- DIFF	-24	-54	-21	+/- DIFF	-153	-276	-63
% DIFF	-5.8%	-34.6%	-44.7%	% DIFF	-9.4%	-43.7%	-44.7%

2.2. Off Campus

Headcount Credits

	Sullivan	Washington	Rolla		Sullivan	Washington	Rolla
07/FA	216	226	488	07/FA	762	968	4255
06/FA	221	262	428	06/FA	847	1267	3653
+/- DIFF	-5	-36	60	+/- DIFF	-85	-299	602
% DIFF	-2.3%	-13.7%	14.0%	% DIFF	-10.0%	-23.6%	16.5%

2.3. Student Location

Headcount

	Indistrict	Out of District	Out of State	International
07/FA	2282	1312	6	4
06/FA	2288	1172	5	9
+/- DIFF	-6	140	1	-5
% DIFF	-0.3%	11.9%	20.0%	-55.6%

2.4. On/Off Campus

Headcount Credits

	Main Campus Only	All Other Campuses	Main Campus/ Other		Main Campus Only	All Other Campuses	Main Campus/ Other
07/FA	1284	1512	808	07/FA	12657	10187	9833
06/FA	1217	1338	919	06/FA	11827	8903	11316
+/- DIFF	67	174	-111	+/- DIFF	830	1284	-1483
% DIFF	5.5%	13.0%	-12.1%	% DIFF	7.0%	14.4%	-13.1%

2.5. Dual Credit



Headcount

07/FA +/- DIFF 06/FA % DIFF Bourbon 7 8 -1 -12.5% Union 63 44 19 43.2% Washingto 159 22 181 13.8% Steelville 0 0 0 NaN% Owensville 71 72 -1 -1.4% New Haven 0 0 0 NaN% Rolla 23 31 -8 -25.8% Hermann 0 0 0 NaN% Sullivan 0 0 0 NaN% St Francis 79 -10 -12.7% 69 St Clair 27 34 -7 -20.6% Belle 8 3 5 166.7% Cuba 21 11 10 90.9% Tech Prep 365 266 99 37.2% Viburnum 0 unknown Total 835 707 128 18.1%

Credits

	07/FA	06/FA	+/- DIFF	% DIFF
Bourbon	21	24	-3	-12.5%
Union	306	281	25	8.9%
Washingto n	801	720	81	11.3%
Steelville	0	0	0	NaN%
Owensville	380	388	-8	-2.1%
New Haven	0	0	0	NaN%
Rolla	69	93	-24	-25.8%
Hermann	0	0	0	NaN%
Sullivan	0	0	0	NaN%
St Francis	240	291	-51	-17.5%
St Clair	160	148	12	8.1%
Belle	24	9	15	166.7%
Cuba	63	33	30	90.9%
Tech Prep	2453	1606	847	52.7%
Viburnum	0	unknown		
Total	4517	3593	924	25.7%



3. Programs

3.1. Programs

Headcount

	07/FA	06/FA	+/- DIFF	% DIFF
AA	1053	1349	-296	-21.9%
AAT	316	unknown		
AAS	1031	960	71	7.4%
AS	87	79	8	10.1%
1 Yr Cert.	85	118	-33	-28.0%
2 Yr Cert.	35	39	-4	-10.3%
Visiting Student	52	unknown		
Non Degree	123	330	-207	-62.7%
Unknown	54	48	6	12.5%

Students classed as preadvisement are included in the unknown count.

All active programs are counted for a student.

3.2. Majors

Headcount Credits

	General	Vocational	Other		General	Vocational	Other
07/FA	1458	1156	1129	07/FA	24826	7628	0
06/FA	1900	1420	372	06/FA	24125	7698	0
+/- DIFF	-442	-264	757	+/- DIFF	701	-70	0
% DIFF	-23.3%	-18.6%	203.5%	% DIFF	2.9%	-0.9%	NaN%

All active majors (programs) are counted for a student.



4. Student Demographics

4.1. Student Class

Headcount Credits

	Freshman	Sophomore	Other		Freshman	Sophomore	Other
07/FA	2580	785	239	07/FA	22880	8037	1760
06/FA	2421	821	232	06/FA	21578	8846	1622
+/- DIFF	159	-36	7	+/- DIFF	1302	-809	138
% DIFF	6.6%	-4.4%	3.0%	% DIFF	6.0%	-9.1%	8.5%

Freshman: Less than 30 accumulated credit hours Sophomore: Between 30 and 69 credit hours inclusively

Other: More than 69 accumulated credit hours

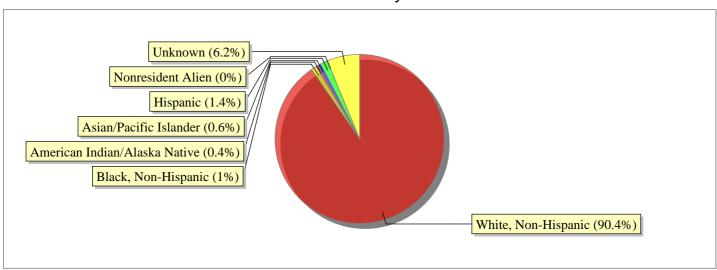
4.2. Ethnicity

Headcount

	07/FA	06/FA	+/- DIFF	% DIFF
White, Non-Hispanic	3257	3083	174	5.6%
Black, Non-Hispanic	36	26	10	38.5%
American Indian/Alaska Native	15	13	2	15.4%
Asian/Pacific Islander	21	24	-3	-12.5%
Hispanic	50	40	10	25.0%
Nonresident Alien	0	5	-5	-100.0%
Unknown	225	283	-58	-20.5%

Students are not required to state their ethnicity on their application hence the 'unknown' category

% Ethnicty





4.3. Senior Citizens

Headcount

	Senior Citizens
07/FA	41
06/FA	38
+/- DIFF	3
% DIFF	7.9%

4.4. First Time Freshman

Headcount

	First Time Degree Seeking Freshman
07/FA	712
06/FA	711
+/- DIFF	1
% DIFF	0.1%

To be considered a first time degree seeking freshman a student must meet the following criteria:

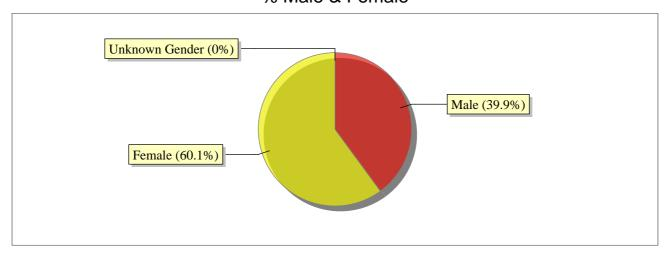
- 1. No post high school transfer credits.
- 2. ECC is the first college they have attended.
- 3. Current term is their first at ECC after high school graduation. However if it is the Fall term and the student attended the college in the summer of that year then they are considered 'first time'.
- 5. The student is enrolled in a program that will lead to an award of a certificate or a degree.

4.5. Male and Female

Headcount

	Male	Female	Unknown Gender		
07/FA	1439	2165	0		
06/FA	1356	2110	8		
+/- DIFF	83	55	-8		
% DIFF	6.1%	2.6%	-100.0%		

% Male & Female





4.6. Male Age Ranges Headcount

	Under 18	18 - 19	20 - 21	22 - 24	25 - 29	30 - 34	35 - 39	40 - 49	50 - 64	Over 64	Not Known
07/FA	362	474	195	112	90	60	41	72	24	9	0
06/FA	286	459	197	123	94	57	34	70	23	13	0
+/- DIFF	76	15	-2	-11	-4	3	7	2	1	-4	0
% DIFF	26.6%	3.3%	-1.0%	-8.9%	-4.3%	5.3%	20.6%	2.9%	4.3%	-30.8%	NaN%

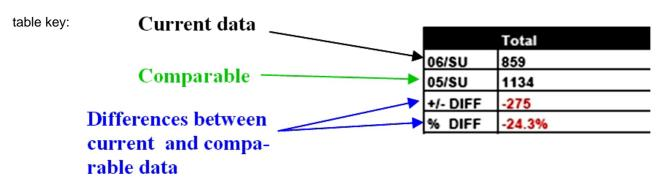
4.7. Female Age Ranges *Female Ages*

	Under 18	18 - 19	20 - 21	22 - 24	25 - 29	30 - 34	35 - 39	40 - 49	50 - 64	Over 64	Not Known
07/FA	351	624	312	166	215	128	113	168	55	33	0
06/FA	320	615	299	182	207	129	107	166	60	25	0
+/- DIFF	31	9	13	-16	8	-1	6	2	-5	8	0
% DIFF	9.7%	1.5%	4.3%	-8.8%	3.9%	-0.8%	5.6%	1.2%	-8.3%	32.0%	NaN%



5. Notes

data:



term info:

Questions and comments may be directed to the ECC IR department at institutionalresearch@eastcentral.edu contact: