
Summary Results Report

# **East Central College**

1964 Prairie Dell Rd, Union, MO 63084





Brilliantly Simple Employee Surveys



# **Survey Factor and Statement Summary**

The survey measures six workplace factors. These are listed below in order of importance to employees. Your highest ranked factor is in green, and your lowest in red. Your ranks are out of **30** organizations in the **midsize** employer category.



#### Direction (25th)

- I believe East Central College is going in the right direction
- I have confidence in the leader of East Central College
- East Central College operates by strong values and ethics



#### Execution

- Senior managers understand what is really happening in East Central College
- I feel well-informed about important decisions concerning East Central College
- At East Central College, we do things efficiently and well
- New ideas are encouraged at East Central College



#### Conditions (16th)

- I feel genuinely appreciated at East Central College
- My job makes me feel like I am part of something meaningful
- I have the flexibility I need to balance my work and personal life
- There is not a lot of frustration at my workplace



#### Managers

- My manager cares about my concerns
- My manager makes it easier to do my job well
- My manager helps me learn and grow



#### Career

- I am confident about my future at East Central College
- This job has failed to meet the expectations I had when I started
- I get the formal training I want for my career



#### Pay & Benefits

- My pay is fair for the work I do
- My benefits package is good compared with others in this industry



The rank shows the position your organization came in

each factor out of 30

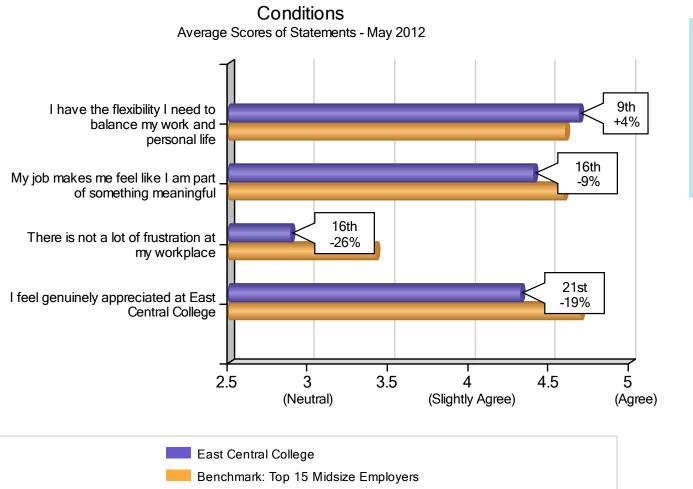
organizations in the

midsize employer

category.

## **Top Ranking Factor - Conditions**

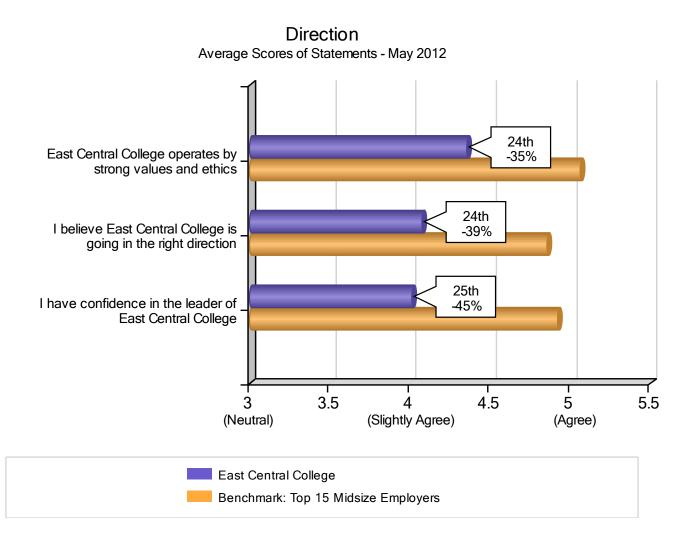
The **blue** bars on this chart show **East Central College's** average score on each statement. The **gold** bars provide a benchmark of the average score on each statement of the **midsize** organizations named to the Top Workplaces list.






### **Bottom Ranking Factor - Direction**

The **blue** bars on this chart show **East Central College's** average score on each statement. The **gold** bars provide a benchmark of the average score on each statement of the **midsize** organizations named to the Top Workplaces list.



The rank shows the position your organization came in each factor out of 30 organizations in the midsize employer category. East Central College | Summary Results Report

# **Results by Demographic**





## **Top and Bottom Demographics**

Listed below are the demographic groups captured in the survey. Highlighted in **green** and **red** are your Top and Bottom demographic groups. The rank shows the position for this demographic when compared to the same demographic across the **30** organizations in the **midsize** employer category.

#### Job Grades Senior Manager Manager Team Member Salary Bands More than \$100,000 \$50,000 - \$100,000 \$30,000 - \$50,000

🕑 Less than \$30,000 (13<sup>th</sup>)

#### Tenure

More than 15 years 10 to 15 years 5 to 10 years (25<sup>th</sup>)

3 to 5 years

1 to 3 years

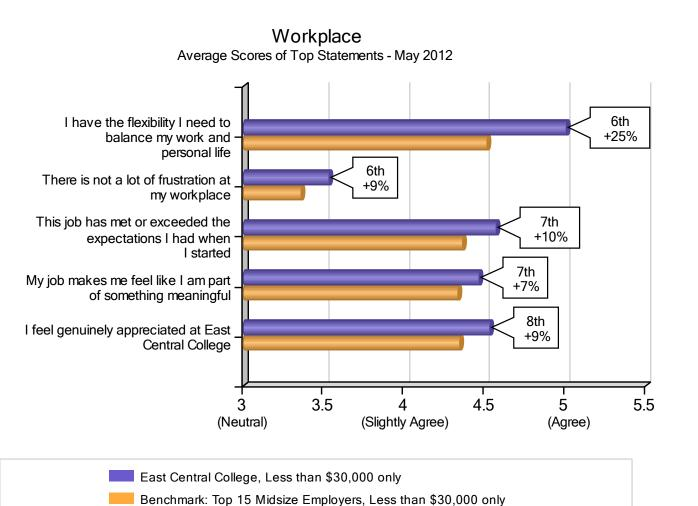
6 to 12 months

Less than 6 months



# Top Demographic - Less than \$30,000 salary band

The **blue** bars show the top statement scores for the Less than \$30,000 salary band at **East Central College**. The **gold** bars provide a benchmark of the responders in this demographic at the **midsize** organizations named to the Top Workplaces list.



The rank shows the position this demographic came in each statement versus the same demographic across the 30 organizations in the midsize employer category. East Central College | Summary Results Report

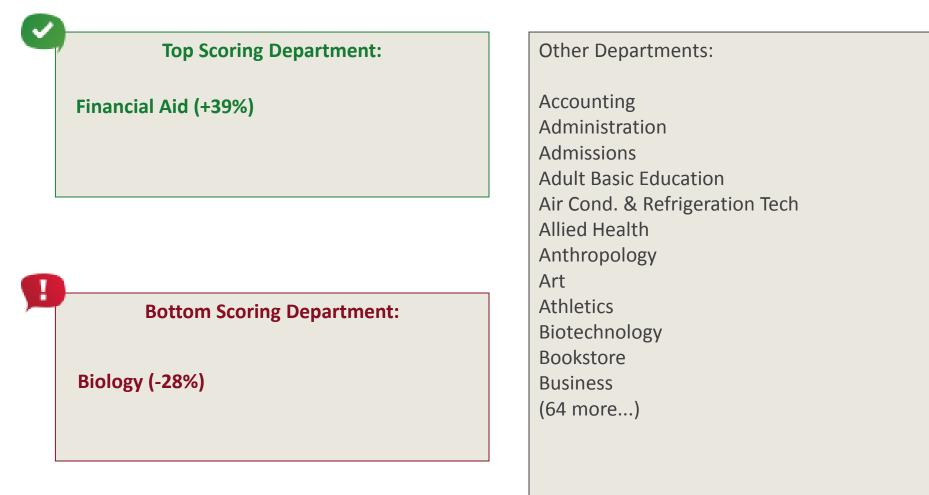
# **Results by Department**

o Dept.



### **Summary Department Results**

We have highlighted in green and red your Top and Bottom scoring departments. The Percentages are relative to the average score of all responders at East Central College.



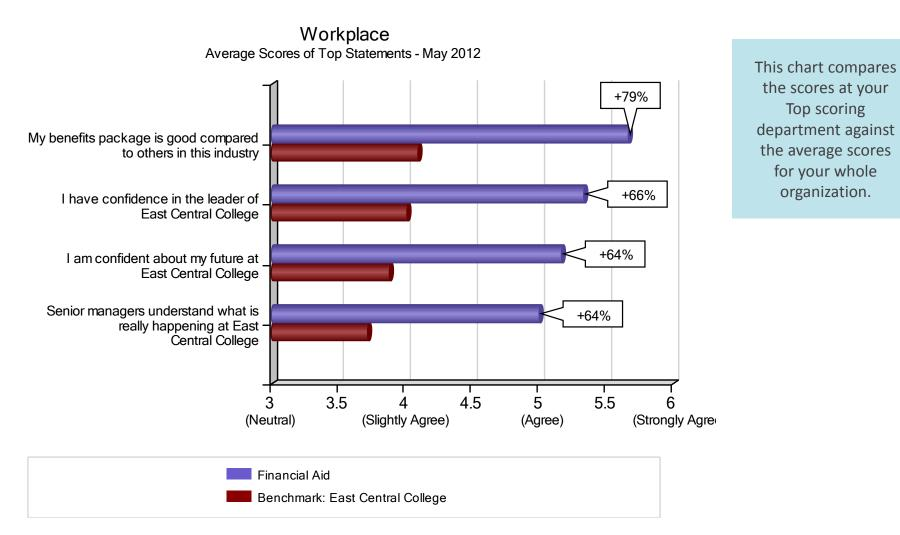


Top scoring

for your whole organization.

## **Top Department - Financial Aid**

The blue bars show the top statement scores for Financial Aid in comparison to the average score on each statement for all responders at East Central College, shown as the benchmark in red.



East Central College | Summary Results Report

## **Results Packages**






### **Results Packages**

A number of optional upgrade packages are available if you would like to really lift your company.



WorkplaceDynamics helps organizations to attract, retain and motivate employees. In the past year we have sent out over a million surveys across thousands of organizations.



WorkplaceDynamics, LLP 180 Sheree Blvd., Ste 2900 | Exton, PA 19341 Tel: (800) 405-8381 Email: info@workplacedynamics.com www.workplacedynamics.com

