2016 Summer

Today's date:Mon, 28 Mar 2016Comparable date:Mon, 23 Mar 2015Previous week date:Mon, 21 Mar 2016

This report is only concerned with students enrolled in and courses offering college credit for the current data.

Note: this document is for internal use only.



Days to start of term: 70

Contact

Questions and comments may be directed to the ECC IR department at <u>institutionalresearch@eastcentral.edu</u>, or you may call **Bethany Lohden**, Director of Institutional Research, Assessment and Planning, on 6503.

15.9%

1. Enrollment

1.1. Total Enrollment

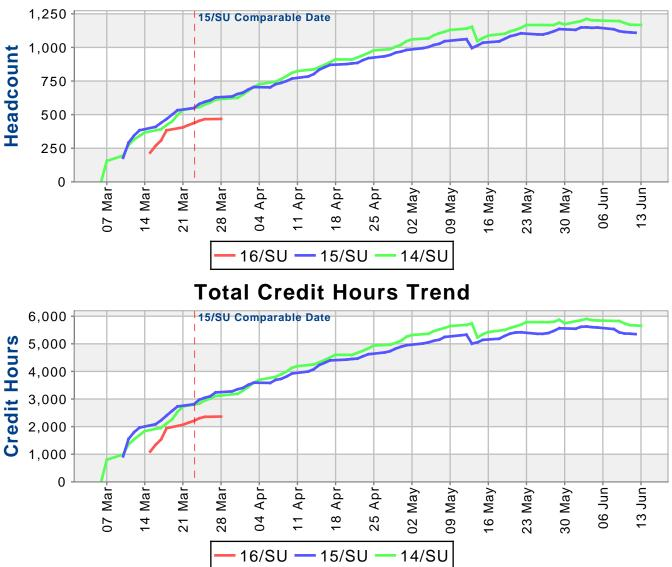
Headcount

	Total		Total
16/SU	468	16/SU	2364
15/SU	549	15/SU	2812
+/- DIFF	-81	+/- DIFF	-447
% DIFF	-14.8%	% DIFF	-15.9%
% PW	15.6%	% PW	14.4%

Credits

Q. If there are 100 days to go to the start of term and we have enrolled 950 students how do we determine if we are up or down compared to last year?

A. We look to see how many students we enrolled on the 100th day from the start of the same semester last year. This date will be the comparable date. However, if we started enrolling much earlier this semester than last, and a comparable date cannot be



Total Headcount Trend

1.2. FTE

FTE

	FTE
16/SU	394
15/SU	469
+/- DIFF	-74
% DIFF	-15.9%
% PW	14.4%

FTE: (Full-time Equivalency) Calculated by dividing total credit hours by 6.

1.3. Day & Evening

Headcount

	Day	Night	Both		Day	Night	Both		
16/SU	226	60	182	16/SU	1173	310	882		
15/SU	248	94	207	15/SU	1358	441	1012		
+/- DIFF	-22	-34	-25	+/- DIFF	-186	-131	-130		
% DIFF	-8.9%	-36.2%	-12.1%	% DIFF	-13.7%	-29.7%	-12.9%		
% PW	12.4%	25.0%	16.7%	% PW	11.4%	22.5%	15.9%		

Credits

Day: Student's courses all start between anytime A.M. & 4:59 P.M.

Evening: Student's courses all start between 5:00 P.M & 11:59 P.M.

Both: A combination of day, evening and other classes like arranged ones. Also includes web-based learning.

1.4. Enrollment Status

Headcou	unt		Credits				
	Full Time	Part Time		Full Time	Part Time		
16/SU	200	268	16/SU	1388	976		
15/SU	247	302	15/SU	1734	1078		
+/- DIFF	-47	-34	+/- DIFF	-346	-102		
% DIFF	-19.0%	-11.3%	% DIFF	-19.9%	-9.4%		
% PW	15.6%	15.5%	% PW	15.5%	13.0%		

Full-Time: 6 or more hours; Part-Time: Less than 6 hours

1.5. Paid Status

Headcount

FT Not PT Not FT Not **PT** Not FT Paid PT Paid FT Paid PT Paid Paid Paid Paid Paid 16/SU 70 111 157 16/SU 485 903 420 130 556 15/SU 79 168 108 194 15/SU 561 1172 381 697 3 +/- DIFF -9 -37 +/- DIFF -270 39 -140 -38 -76 10.2% % DIFF -11.4% -22.6% 2.8% -19.1% % DIFF -13.5% -23.0% -20.2% % PW 1066.7% -22.2% 1133.3% -29.6% % PW 1143.6% -22.4% 1348.3% -33.4%

Credits

FT: Full-Time; PT: Part-Time

2. Student Types

2.1. Enrollment by Student Type

Headcount

	16/SU	15/SU	+/- DIFF	% DIFF	% PW		16/SU	15/SU	+/- DIFF	% DIFF	% PW
Dual Credit*	0	0	0	No data	No data	Dual Credit*	0	0	0	No data	No data
Dual Tech Credit*	0	0	0	No data	No data	Dual Tech Credit*	0	0	0	No data	No data
First Time	2	19	-17	-89.5%	0.0%	First Time	12	98	-86	-87.8%	0.0%
Transfer	1	12	-11	-91.7%	No data	Transfer	3	61	-58	-95. 1%	No data
Continuing	445	471	-26	-5.5%	14.4%	Continuing	2270	2390	-120	-5.0%	13.4%
Returning	20	47	-27	-57.4%	42.9%	Returning	79	262	-183	-69.7%	50.0%
Total	468	549	-81	-14.8%		Total	2364	2811	-447	-15.9%	

Credits

*Due to the constraints of the above table (see note below), please refer to Section 2.3 for a true representation of dual credit and dual tech credit data.

Note each student type is mutally exclusive of all others; e.g, a dual credit will only be counted in the dual credit category even though the student may also be taking a dual tech credit course.

First Time: Students enrolling in classes for the first time at ECC.

Transfer: Students transfering for the first time to ECC.

Continuing: Students who were enrolled in the previous Spring term and who have returned to take classes this term. Returning: Former ECC students who were not enrolled in the previous Spring term, but who have enrolled in classes this term.

2.2. First Time Degree Seeking Students

Headcount

	First Time Degree Seekers
16/SU	2
15/SU	10
+/- DIFF	-8
% DIFF	-80.0%
% PW	100.0%

To be considered a first time degree seeking student a person must meet the following criteria:

1. ECC is the first college they have attended since graduating from high school.

2. Current term is their first at ECC after high school graduation. However if it is the Fall term and the student attended the college in the summer of that year then they are still considered 'first time'.

3. The student is enrolled in a program that will lead to an award of a certificate or a degree.

2.3. Dual Credit

Headcount						Credits						
	16/SU	15/SU	+/- DIFF	% DIFF	% PW		16/SU	15/SU	+/- DIFF	% DIFF	% PW	
Bourbon	0	0	0	No data	No data	Bourbon	0	0	0	No data	No data	
Union	0	0	0	No data	No data	Union	0	0	0	No data	No data	
Washington	0	0	0	No data	No data	Washington	0	0	0	No data	No data	
Steelville	0	0	0	No data	No data	Steelville	0	0	0	No data	No data	
Owensville	0	0	0	No data	No data	Owensville	0	0	0	No data	No data	
New Haven	0	0	0	No data	No data	New Haven	0	0	0	No data	No data	
Rolla	0	0	0	No data	No data	Rolla	0	0	0	No data	No data	
Hermann	0	0	0	No data	No data	Hermann	0	0	0	No data	No data	
Sullivan	0	0	0	No data	No data	Sullivan	0	0	0	No data	No data	
St Francis	0	0	0	No data	No data	St Francis	0	0	0	No data	No data	
St Clair	0	0	0	No data	No data	St Clair	0	0	0	No data	No data	
Belle	0	0	0	No data	No data	Belle	0	0	0	No data	No data	
Cuba	0	0	0	No data	No data	Cuba	0	0	0	No data	No data	
Viburnum	0	0	0	No data	No data	Viburnum	0	0	0	No data	No data	
Linn	0	0	0	No data	No data	Linn	0	0	0	No data	No data	
Dual Tech Credit	0	0	0	No data	No data	Dual Tech Credit	0	0	0	No data	No data	
Pacific	0	0	0	No data	No data	Pacific	0	0	0	No data	No data	
Vienna	0	0	0	No data	No data	Vienna	0	0	0	No data	No data	
Total	0	0	0	No data		Total	0	0	0	No data		

3. Locations

3.1. Distance Learning

Headcount

	16/SU	15/SU	+/- DIFF	% DIFF	% PW		16/SU	15/SU	+/- DIFF	% DIFF	% PW
Web Online	217	265	-48	-18.1%	14.8%	Web Online	858	1086	-228	-21.0%	13.6%
Web Hybrid	94	91	3	3.3%	11.9%	Web Hybrid	299	280	19	6.8%	16.8%
Web Enhanced	184	289	-105	-36.3%	21.1%	Web Enhanced	668	1130	-462	-40.9%	21.7%
ITV	0	0	0	No data	No data	ΙΤ٧	0	0	0	No data	No data

Credits

ITV: Instructional Television.

3.2. Campus Enrollment - With ITV Enrollment Data

Headcount						Credits					
	16/SU	15/SU	+/- DIFF	% DIFF	% PW		16/SU	15/SU	+/- DIFF	% DIFF	% PW
Sullivan	0	13	-13	- 100.0 %	No data	Sullivan	0	51	-51	- 100.0 %	No data
Washington	0	20	-20	- 100.0 %	No data	Washington	0	91	-91	- 100.0 %	No data
Rolla	93	97	-4	-4.1%	14.8%	Rolla	401	419	-18	-4.3%	14.2%
Warrenton	0	0	0	No data	No data	Warrenton	0	0	0	No data	No data
Main Campus	249	270	-21	-7.8%	14.7%	Main Campus	1105	1149	-44	-3.8%	15.2%

3.3. Student Location

Headcount

	Indistrict	Out of District	Out of State	International
16/SU	261	203	1	1
15/SU	324	218	5	2
+/- DIFF	-63	-15	-4	-1
% DIFF	-19.4%	-6.9%	-80.0%	-50.0%
% PW	16.0%	15.3%	0.0%	0.0%

5. Programs

5.1. Programs

Headcount

	AA	AAT	AFA	AAS	AS	AC	SP	Visiting Student	Non Degree	Unkn
16/SU	265	24	3	151	8	5	0	6	1	0
15/SU	290	27	6	183	10	17	1	17	2	7
+/- DIFF	-25	-3	-3	-32	-2	-12	-1	-11	-1	-7
% DIFF	-8.6%	-11.1%	-50.0%	-17.5%	-20.0%	-70.6%	-100.0%	-64.7%	-50.0%	-100.0%
% PW	13.7%	4.3%	200.0%	15.3%	60.0%	66.7%	No data	50.0%	0.0%	No data

Students classed as preadvisement are included in the unknown count.

As a student can be enrolled in more than one program at any time, all active programs are counted for a student.

5.2. Majors

Headcount

	General	Career / Technical	Other
16/SU	300	156	10
15/SU	333	201	27
+/- DIFF	-33	-45	-17
% DIFF	-9.9%	-22.4%	-63.0%
% PW	14.5%	16.4%	25.0%

As a student can be enrolled in more than one program at any time, all active programs are counted for a student.

5.3. Top 10 Programs

Headcount

	16/SU
AA.HEALTHSCIENCE	116
NURSING(AAS)	47
AA.GENERALSTUDIES	43
AA.LIBERALSTUDIES	32
HEALTHINFOMGT(AAS)	26
TEACHING.AAT	24
NURSING1+1(AAS)	22
AA.BUSINESS	22
MEDASSIST(AAS)	21
AA.EDUCATION	14

6. Student Demographics

6.1. Student Class

Headcount

Credits

	Freshman	Sophomore	Other		Freshman	Sophomore	Other
16/SU	199	211	58	16/SU	1026	1038	300
15/SU	280	207	62	15/SU	1424	1074	314
+/- DIFF	-81	4	-4	+/- DIFF	-397	-36	-14
% DIFF	-28.9%	1.9%	-6.5%	% DIFF	-27.9%	-3.3%	-4.6%
% PW	22.8%	11.1%	9.4%	% PW	21.8%	10.5%	5.6%

Freshman: Less than 30 accumulated credit hours Sophomore: Between 30 and 69 credit hours inclusively Other: More than 69 accumulated credit hours

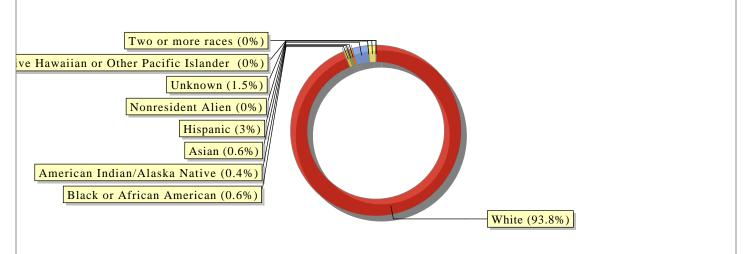
6.2. Race & Ethnicity

Headcount

	16/SU	15/SU	+/- DIFF	% DIFF	% PW
White	439	519	-80	-15.4%	15.2%
Black or African American	3	7	-4	-57.1%	0.0%
American Indian/Alaska Native	2	3	-1	-33.3%	0.0%
Asian	3	4	-1	-25.0%	50.0%
Hispanic	14	9	5	55.6%	16.7%
Two or more races	0	0	0	No data	No data
Native Hawaiian or Other Pacific Islander	0	0	0	No data	No data
Nonresident Alien	0	0	0	No data	No data
Unknown	7	7	0	0.0%	40.0%

Race/Ethnicity are now being reported using new U.S. Department of Education categories

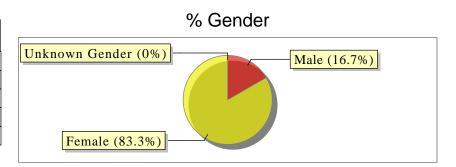
% Ethnicity



6.3. Male and Female

Headcount

	Male	Female	Unknown Gender
16/SU	78	390	0
15/SU	133	416	0
+/- DIFF	-55	-26	0
% DIFF	-41.4%	-6.2%	No data
% PW	25.8%	13.7%	No data

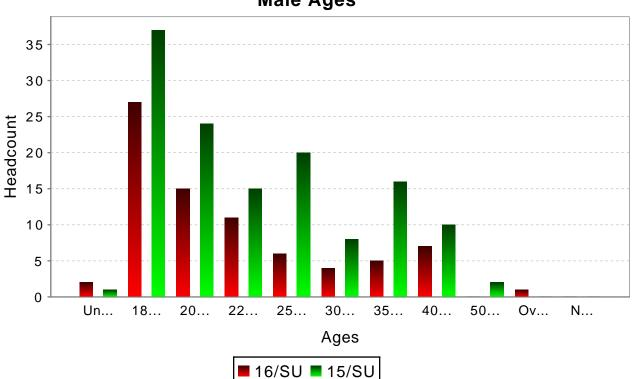


6.4. Male Age Ranges

Headcount

	Under 18	18 - 19	20 - 21	22 - 24	25 - 29	30 - 34	35 - 39	40 - 49	50 - 64	Over 64	Not Known
16/SU	2	27	15	11	6	4	5	7	0	1	0
15/SU	1	37	24	15	20	8	16	10	2	0	0
+/- DIFF	1	-10	-9	-4	-14	-4	-11	-3	-2	1	0
% DIFF	100.0%	-27.0%	-37.5%	-26.7%	-70.0%	-50.0%	-68.8%	-30.0%	-100.0%	No data	No data
% PW	100.0%	35.0%	7.1%	57.1%	20.0%	33.3%	0.0%	16.7%	No data	0.0%	No data

Mean Male Age: 25



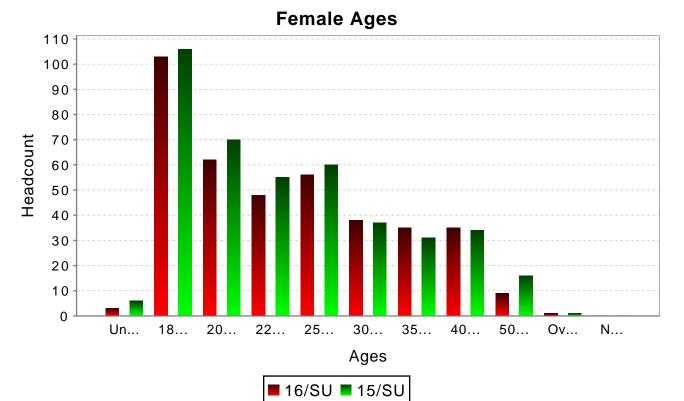
Male Ages

6.5. Female Age Ranges

Female Ages

	Under 18	18 - 19	20 - 21	22 - 24	25 - 29	30 - 34	35 - 39	40 - 49	50 - 64	Over 64	Not Known
16/SU	3	103	62	48	56	38	35	35	9	1	0
15/SU	6	106	70	55	60	37	31	34	16	1	0
+/- DIFF	-3	-3	-8	-7	-4	1	4	1	-7	0	0
% DIFF	-50.0%	-2.8%	-11.4%	-12.7%	-6.7%	2.7%	12.9%	2.9%	-43.8%	0.0%	No data
% PW	50.0%	21.2%	17.0%	11.6%	5.7%	2.7%	16.7%	9.4%	28.6%	0.0%	No data

Mean Female Age: 27



6.6. Student Age Statistics

Mean Student Age: 26

6.7. Senior Citizens

Headcount

	Senior Citizens
16/SU	0
15/SU	0
+/- DIFF	0
% DIFF	No data
% PW	No data