2018 Summer

Today's date:Mon, 16 Apr 2018Comparable date:Mon, 17 Apr 2017Previous week date:Mon, 09 Apr 2018

This report is only concerned with students enrolled in and courses offering college credit for the current data.

Note: this document is for internal use only.

Quick Enrollment Summary



Days to start of term: 49

Contact

Questions and comments may be directed to the ECC IR department at <u>institutionalresearch@eastcentral.edu</u>, or you may call **Bethany Lohden**, Director of Institutional Research, Assessment and Planning, on 6503.

1. Enrollment

1.1. Total Enrollment

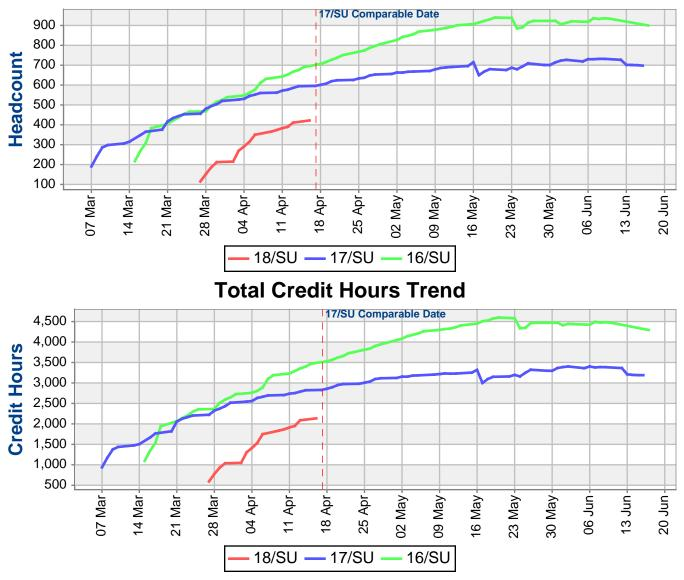
Headcount

	Total		Total
18/SU	422	18/SU	2134
17/SU	596	17/SU	2830
+/- DIFF	-174	+/- DIFF	-696
% DIFF	-29.2%	% DIFF	-24.6%
% PW	15.3%	% PW	16.4%

Credits

Q. If there are 100 days to go to the start of term and we have enrolled 950 students how do we determine if we are up or down compared to last year?

A. We look to see how many students we enrolled on the 100th day from the start of the same semester last year. This date will be the comparable date. However, if we started enrolling much earlier this semester than last, and a comparable date cannot be



Total Headcount Trend

1.2. FTE

FTE

	FTE
18/SU	356
17/SU	472
+/- DIFF	-116
% DIFF	-24.6%
% PW	16.4%

FTE: (Full-time Equivalency) Calculated by dividing total credit hours by 6.

1.3. Day & Evening

Headcount

	Day	Night	Both		Day	Night	Both
18/SU	157	22	243	18/SU	860	111	1164
17/SU	182	96	318	17/SU	975	424	1431
+/- DIFF	-25	-74	-75	+/- DIFF	-115	-313	-268
% DIFF	-13.7%	-77.1%	-23.6%	% DIFF	-11.8%	-73.8%	-18.7%
% PW	15.4%	4.8%	16.3%	% PW	18.5%	0.0%	16.6%

Credits

Day: Student's courses all start between anytime A.M. & 4:59 P.M.

Evening: Student's courses all start between 5:00 P.M & 11:59 P.M.

Both: A combination of day, evening and other classes like arranged ones. Also includes web-based learning.

1.4. Enrollment Status

Headcount			Credits			
	Full Time	Part Time		Full Time	Part Time	
18/SU	211	211	18/SU	1467	668	
17/SU	251	345	17/SU	1720	1110	
+/- DIFF	-40	-134	+/- DIFF	-253	-442	
% DIFF	-15.9%	-38.8%	% DIFF	-14.7%	-39.9%	
% PW	18.5%	12.2%	% PW	18.7%	11.5%	

Full-Time: 6 or more hours; Part-Time: Less than 6 hours

1.5. Paid Status

Headcount

FT Not PT Not FT Not **PT** Not FT Paid PT Paid FT Paid PT Paid Paid Paid Paid Paid 18/SU 99 112 59 152 18/SU 642 824 193 474 17/SU 158 93 154 191 17/SU 1092 628 488 622 +/- DIFF -95 -39 +/- DIFF -450 196 -295 -148 -59 19 % DIFF -37.3% 20.4% -61.7% -20.4% % DIFF -41.2% 31.3% -60.5% -23.7% % PW 28.6% 10.9% 25.5% 7.8% % PW 27.2% 12.8% 27.4% 6.2%

Credits

FT: Full-Time; PT: Part-Time

2. Student Types

2.1. Enrollment by Student Type

Headcount

	18/SU	17/SU	+/- DIFF	% DIFF	% PW		18/SU	17/SU	+/- DIFF	% DIFF	% PW
Dual Credit*	0	0	0	No data	No data	Dual Credit*	0	0	0	No data	No data
Dual Tech Credit*	0	0	0	No data	No data	Dual Tech Credit*	0	0	0	No data	No data
First Time	24	35	-11	-31.4%	20.0%	First Time	126	186	-60	-32.2%	16.6%
Transfer	17	16	1	6.3%	6.3%	Transfer	86	79	7	8.9%	7.5%
Continuing	329	467	-138	-29.6%	13.8%	Continuing	1656	2215	-559	-25.2%	14.4%
Returning	52	78	-26	-33.3%	26.8%	Returning	265	349	-84	-23.9%	34.4%
Total	422	596	-174	-29.2%		Total	2133	2829	-696	-24.6%	

Credits

*Due to the constraints of the above table (see note below), please refer to Section 2.3 for a true representation of dual credit and dual tech credit data.

Note each student type is mutally exclusive of all others; e.g, a dual credit will only be counted in the dual credit category even though the student may also be taking a dual tech credit course.

First Time: Students enrolling in classes for the first time at ECC.

Transfer: Students transfering for the first time to ECC.

Continuing: Students who were enrolled in the previous Spring term and who have returned to take classes this term. Returning: Former ECC students who were not enrolled in the previous Spring term, but who have enrolled in classes this term.

2.2. First Time Degree Seeking Students

Headcount

	First Time Degree Seekers
18/SU	16
17/SU	16
+/- DIFF	0
% DIFF	0.0%
% PW	45.5%

To be considered a first time degree seeking student a person must meet the following criteria:

1. ECC is the first college they have attended since graduating from high school.

2. Current term is their first at ECC after high school graduation. However if it is the Fall term and the student attended the college in the summer of that year then they are still considered 'first time'.

3. The student is enrolled in a program that will lead to an award of a certificate or a degree.

2.3. Dual Credit

Headcount	Headcount						Credits				
	18/SU	17/SU	+/- DIFF	% DIFF	% PW		18/SU	17/SU	+/- DIFF	% DIFF	% PW
Bourbon	0	0	0	No data	No data	Bourbon	0	0	0	No data	No data
Union	0	0	0	No data	No data	Union	0	0	0	No data	No data
Washington	0	0	0	No data	No data	Washington	0	0	0	No data	No data
Steelville	0	0	0	No data	No data	Steelville	0	0	0	No data	No data
Owensville	0	0	0	No data	No data	Owensville	0	0	0	No data	No data
New Haven	0	0	0	No data	No data	New Haven	0	0	0	No data	No data
Rolla	0	0	0	No data	No data	Rolla	0	0	0	No data	No data
Newburg	0	0	0	No data	No data	Newburg	0	0	0	No data	No data
Sullivan	0	0	0	No data	No data	Sullivan	0	0	0	No data	No data
Borgia	0	0	0	No data	No data	Borgia	0	0	0	No data	No data
St. Clair	0	0	0	No data	No data	St. Clair	0	0	0	No data	No data
Belle	0	0	0	No data	No data	Belle	0	0	0	No data	No data
Cuba	0	0	0	No data	No data	Cuba	0	0	0	No data	No data
Online	0	0	0	No data	No data	Online	0	0	0	No data	No data
Linn	0	0	0	No data	No data	Linn	0	0	0	No data	No data
Dual Tech Credit	0	0	0	No data	No data	Dual Tech Credit	0	0	0	No data	No data
Pacific	0	0	0	No data	No data	Pacific	0	0	0	No data	No data
Vienna	0	0	0	No data	No data	Vienna	0	0	0	No data	No data
Total	0	0	0	No data		Total	0	0	0	No data	

3. Locations

3.1. Distance Learning

Headcount

18/SU 17/SU +/-% PW 18/SU 17/SU +/-% % % PW DIFF DIFF DIFF DIFF -21.2% 14.9% Web Online 286 363 Web Online 1276 -77 1518 -242 -15.9% 15.1% Web Hybrid Web Hybrid 24 57 -33 -57.9% -4.0% 77 199 -122 -61.3% -3.8% Web Enhanced 0 0 0 No data No data Web Enhanced 0 0 0 No data No data No data No data ITV No data No data ITV 0 0 0 0 0 0

Credits

Credits

ITV: Instructional Television.

3.2. Campus Enrollment - With ITV Enrollment Data

Headcount

neaucount						oreuns					
	18/SU	17/SU	+/- DIFF	% DIFF	% PW		18/SU	17/SU	+/- DIFF	% DIFF	% PW
Sullivan	0	0	0	No data	No data	Sullivan	0	0	0	No data	No data
Washington	0	0	0	No data	No data	Washington	0	0	0	No data	No data
Rolla	35	63	-28	-44.4%	6.1%	Rolla	139	256	-117	-45.7%	6.1%
Warrenton	0	0	0	No data	No data	Warrenton	0	0	0	No data	No data
Main Campus	161	252	-91	-36.1%	18.4%	Main Campus	719	1008	-289	-28.6%	21.0%

3.3. Student Location

Headcount

	Indistrict	Out of District	Out of State	International
18/SU	257	162	2	1
17/SU	365	223	3	4
+/- DIFF	-108	-61	-1	-3
% DIFF	-29.6%	-27.4%	-33.3%	-75.0%
% PW	22.4%	6.6%	0.0%	-50.0%

5. Programs

5.1. Programs

Headcount

	AA	AAT	AFA	AAS	AS	AC	SP	Visiting Student	Non Degree	Unkn
18/SU	242	9	8	112	11	22	1	14	0	1
17/SU	344	16	5	141	13	31	1	29	3	7
+/- DIFF	-102	-7	3	-29	-2	-9	0	-15	-3	-6
% DIFF	-29.7%	-43.8%	60.0%	-20.6%	-15.4%	-29.0%	0.0%	-51.7%	-100.0%	-85.7%
% PW	13.1%	0.0%	33.3%	19.1%	22.2%	15.8%	0.0%	16.7%	No data	No data

Students classed as preadvisement are included in the unknown count.

As a student can be enrolled in more than one program at any time, all active programs are counted for a student.

5.2. Majors

Headcount

	General	Career / Technical	Other
18/SU	270	135	33
17/SU	378	173	57
+/- DIFF	-108	-38	-24
% DIFF	-28.6%	-22.0%	-42.1%
% PW	13.4%	18.4%	17.9%

As a student can be enrolled in more than one program at any time, all active programs are counted for a student.

5.3. Top 10 Programs

Headcount

	18/SU
Associate of Arts	242
Nursing	32
Health Information Management	18
Medical Assistant	17
Pre-Engineering	11
EMT- Paramedic	11
Education	9
Business	7
Radiological Technology	7
Occupational Therapy Assistant	7

6. Student Demographics

6.1. Student Class

Headcount

Freshman Sophomore Other Freshman Sophomore Other 18/SU 226 173 23 18/SU 1194 853 88 17/SU 211 17/SU 339 46 1678 952 201 +/- DIFF -113 -38 -23 +/- DIFF -484 -98 -114 % DIFF -18.0% -50.0% -10.4% -56.5% -33.3% % DIFF -28.8% % PW 14.6% % PW 14.7% 27.8% 17.1% 14.2% 29.6%

Credits

Freshman: Less than 30 accumulated credit hours Sophomore: Between 30 and 69 credit hours inclusively Other: More than 69 accumulated credit hours

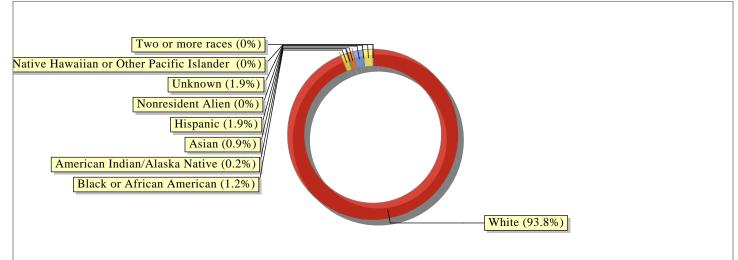
6.2. Race & Ethnicity

Headcount

	18/SU	17/SU	+/- DIFF	% DIFF	% PW
White	396	558	-162	-29.0%	15.5%
Black or African American	5	4	1	25.0%	25.0%
American Indian/Alaska Native	1	1	0	0.0%	0.0%
Asian	4	8	-4	-50.0%	0.0%
Hispanic	8	13	-5	-38.5%	33.3%
Two or more races	0	0	0	No data	No data
Native Hawaiian or Other Pacific Islander	0	0	0	No data	No data
Nonresident Alien	0	0	0	No data	No data
Unknown	8	12	-4	-33.3%	0.0%

Race/Ethnicity are now being reported using new U.S. Department of Education categories

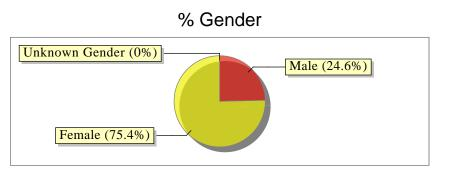
% Ethnicity



6.3. Male and Female

Headcount

	Male	Female	Unknown Gender
18/SU	104	318	0
17/SU	137	459	0
+/- DIFF	-33	-141	0
% DIFF	-24.1%	-30.7%	No data
% PW	30.0%	11.2%	No data

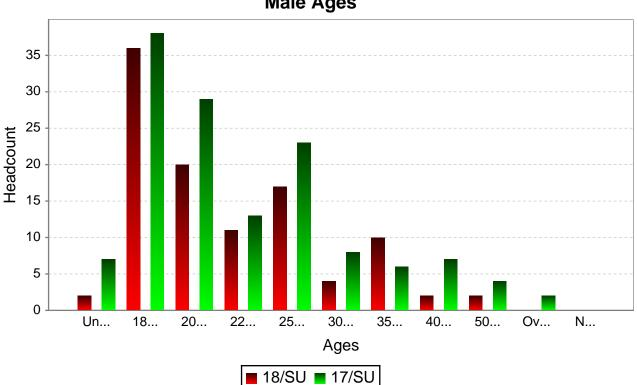


6.4. Male Age Ranges

Headcount

	Under 18	18 - 19	20 - 21	22 - 24	25 - 29	30 - 34	35 - 39	40 - 49	50 - 64	Over 64	Not Known
18/SU	2	36	20	11	17	4	10	2	2	0	0
17/SU	7	38	29	13	23	8	6	7	4	2	0
+/- DIFF	-5	-2	-9	-2	-6	-4	4	-5	-2	-2	0
% DIFF	-71.4%	-5.3%	-31.0%	-15.4%	-26.1%	-50.0%	66.7%	-71.4%	-50.0%	-100.0%	No data
% PW	100.0%	28.6%	42.9%	22.2%	21.4%	33.3%	66.7%	-33.3%	0.0%	No data	No data

Mean Male Age: 24



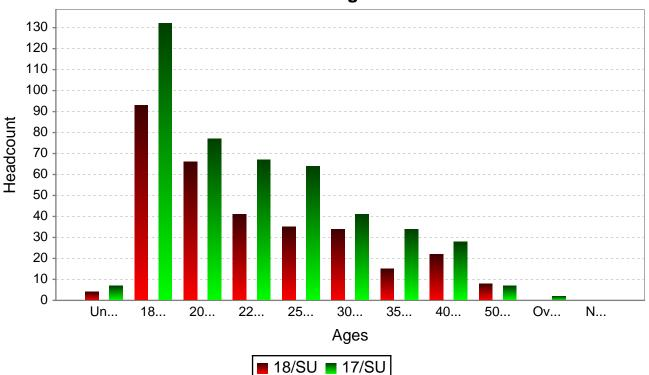
Male Ages

6.5. Female Age Ranges

Female Ages

	Under 18	18 - 19	20 - 21	22 - 24	25 - 29	30 - 34	35 - 39	40 - 49	50 - 64	Over 64	Not Known
18/SU	4	93	66	41	35	34	15	22	8	0	0
17/SU	7	132	77	67	64	41	34	28	7	2	0
+/- DIFF	-3	-39	-11	-26	-29	-7	-19	-6	1	-2	0
% DIFF	-42.9%	-29.5%	-14.3%	-38.8%	-45.3%	-17.1%	-55.9%	-21.4%	14.3%	-100.0%	No data
% PW	0.0%	10.7%	15.8%	5.1%	6.1%	17.2%	25.0%	4.8%	14.3%	No data	No data

Mean Female Age: 25



Female Ages

6.6. Student Age Statistics

Mean Student Age: 25

6.7. Senior Citizens

Headcount

	Senior Citizens
18/SU	0
17/SU	0
+/- DIFF	0
% DIFF	No data
% PW	No data