2018 Fall

Today's date:Mon, 23 Apr 2018Comparable date:Mon, 24 Apr 2017Previous week date:Mon, 16 Apr 2018

This report is only concerned with students enrolled in and courses offering college credit for the current data.

Note: this document is for internal use only.



Days to start of term: 119

Contact

Questions and comments may be directed to the ECC IR department at <u>institutionalresearch@eastcentral.edu</u>, or you may call **Bethany Lohden**, Director of Institutional Research, Assessment and Planning, on 6503.

22.6%

1. Enrollment

1.1. Total Enrollment

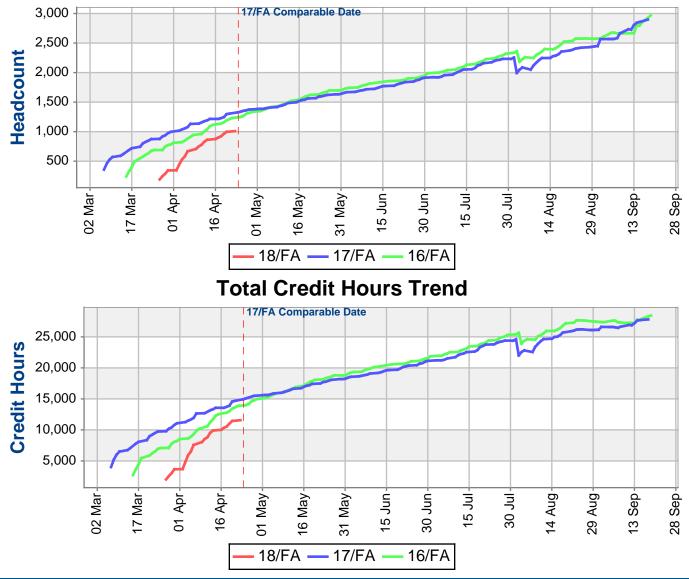
Headcount

	Total		Total
18/FA	1009	18/FA	11566
17/FA	1327	17/FA	14944
+/- DIFF	-318	+/- DIFF	-3378
% DIFF	-24.0%	% DIFF	-22.6%
% PW	15.2%	% PW	15.3%

Credits

Q. If there are 100 days to go to the start of term and we have enrolled 950 students how do we determine if we are up or down compared to last year?

A. We look to see how many students we enrolled on the 100th day from the start of the same semester last year. This date will be the comparable date. However, if we started enrolling much earlier this semester than last, and a comparable date cannot be



Total Headcount Trend

1.2. FTE

FTE

	FTE
18/FA	771
17/FA	996
+/- DIFF	-225
% DIFF	-22.6%
% PW	15.3%

FTE: (Full-time Equivalency) Calculated by dividing total credit hours by 15.

1.3. Day & Evening

Headcount

	Day	Night	Both		Day	Night	Both	
18/FA	700	64	245	18/FA	8417	518	2631	
17/FA	872	115	340	17/FA	10312	936	3696	
+/- DIFF	-172	-51	-95	+/- DIFF	-1895	-418	-1065	
% DIFF	-19.7%	-44.3%	-27.9%	% DIFF	-18.4%	-44.6%	-28.8%	
% PW	13.8%	23.1%	17.2%	% PW	14.7%	22.1%	16.1%	

Credits

Day: Student's courses all start between anytime A.M. & 4:59 P.M.

Evening: Student's courses all start between 5:00 P.M & 11:59 P.M.

Both: A combination of day, evening and other classes like arranged ones. Also includes web-based learning.

1.4. Enrollment Status

Headcount			Credits			
	Full Time	Part Time		Full Time	Part Time	
18/FA	606	403	18/FA	8464	3102	
17/FA	771	556	17/FA	10719	4225	
+/- DIFF	-165	-153	+/- DIFF	-2254	-1123	
% DIFF	-21.4%	-27.5%	% DIFF	-21.0%	-26.6%	
% PW	15.6%	14.5%	% PW	15.7%	14.4%	

Full-Time: 12 or more hours; Part-Time: Less than 12 hours

1.5. Paid Status

Headcount

Credits FT Not PT Not FT Not **PT** Not FT Paid PT Paid FT Paid PT Paid Paid Paid Paid Paid 18/FA 12 594 18 18/FA 172 108 2994 385 8292 17/FA 208 563 200 356 17/FA 2890 7829 1580 2646 +/- DIFF 31 29 +/- DIFF 464 -1472 348 -196 -182 -2718 % DIFF -94.2% 5.5% -91.0% 8.1% % DIFF -94.0% 5.9% -93.2% 13.2% % PW 500.0% 13.8% 80.0% 12.6% % PW 493.1% 13.8% 92.9% 12.7%

FT: Full-Time; PT: Part-Time

2. Student Types

2.1. Enrollment by Student Type

Headcount

1	18/FA		+/- DIFF	% DIFF	% PW		18/FA			% DIFF	% PW
Dual Credit*	0	0	0	No data	No data	Dual Credit*	0	0	0	No data	No data
Dual Tech Credit*	0	0	0	No data	No data	Dual Tech Credit*	0	0	0	No data	No data
First Time	170	162	8	4.9%	22.3%	First Time	2262	2144	118	5.5%	20.9%
Transfer 6	66	37	29	78.4%	26.9%	Transfer	851	420			27.2%
Continuing	667	1022	-355	-34.7%	10.2%					%	
Returning 1	106	106	0	0.0%	32.5%	Continuing	7409	11426	-4017	-35.2%	11.0%
			-318	-24.0%		Returning	1043	952	91	9.5%	28.5%
i otai			••••			Total	11565	14942	-3377	-22.6%	

Credits

*Due to the constraints of the above table (see note below), please refer to Section 2.3 for a true representation of dual credit and dual tech credit data.

Note each student type is mutally exclusive of all others; e.g, a dual credit will only be counted in the dual credit category even though the student may also be taking a dual tech credit course.

First Time: Students enrolling in classes for the first time at ECC.

Transfer: Students transfering for the first time to ECC.

Continuing: Students who were enrolled in the previous Spring term and who have returned to take classes this term. Returning: Former ECC students who were not enrolled in the previous Spring term, but who have enrolled in classes this term.

2.2. First Time Degree Seeking Students

Headcount

	First Time Degree Seekers
18/FA	33
17/FA	33
+/- DIFF	0
% DIFF	0.0%
% PW	17.9%

To be considered a first time degree seeking student a person must meet the following criteria:

1. ECC is the first college they have attended since graduating from high school.

2. Current term is their first at ECC after high school graduation. However if it is the Fall term and the student attended the college in the summer of that year then they are still considered 'first time'.

3. The student is enrolled in a program that will lead to an award of a certificate or a degree.

2.3. Dual Credit

Headcount						Credits					
	18/FA	17/FA	+/- DIFF	% DIFF	% PW		18/FA	17/FA	+/- DIFF	% DIFF	% PW
Bourbon	0	0	0	No data	No data	Bourbon	0	0	0	No data	No data
Union	0	0	0	No data	No data	Union	0	0	0	No data	No data
Washington	0	0	0	No data	No data	Washington	0	0	0	No data	No data
Steelville	0	0	0	No data	No data	Steelville	0	0	0	No data	No data
Owensville	0	0	0	No data	No data	Owensville	0	0	0	No data	No data
New Haven	0	0	0	No data	No data	New Haven	0	0	0	No data	No data
Rolla	0	0	0	No data	No data	Rolla	0	0	0	No data	No data
Newburg	0	0	0	No data	No data	Newburg	0	0	0	No data	No data
Sullivan	0	0	0	No data	No data	Sullivan	0	0	0	No data	No data
Borgia	0	0	0	No data	No data	Borgia	0	0	0	No data	No data
St. Clair	0	0	0	No data	No data	St. Clair	0	0	0	No data	No data
Belle	0	0	0	No data	No data	Belle	0	0	0	No data	No data
Cuba	0	0	0	No data	No data	Cuba	0	0	0	No data	No data
Online	0	0	0	No data	No data	Online	0	0	0	No data	No data
Linn	0	0	0	No data	No data	Linn	0	0	0	No data	No data
Dual Tech Credit	0	0	0	No data	No data	Dual Tech Credit	0	0	0	No data	No data
Pacific	0	0	0	No data	No data	Pacific	0	0	0	No data	No data
Vienna	0	0	0	No data	No data	Vienna	0	0	0	No data	No data
Total	0	0	0	No data		Total	0	0	0	No data	

3. Locations

3.1. Distance Learning

Headcount

18/FA % PW +/-% DIFF 17/FA +/-% 18/FA 17/FA % PW DIFF DIFF DIFF Web Online 442 497 Web Online 2367 2361 -55 -11.1% 16.9% 0.3% 19.6% 6 Web Hybrid Web Hybrid 110 218 -108 -49.5% 6.8% 374 768 -394 -51.3% 6.3% Web Enhanced 0 0 No data No data Web Enhanced 0 0 No data No data 0 0 No data No data ITV No data No data ITV 0 0 0 0 0 0

Credits

ITV: Instructional Television.

3.2. Campus Enrollment - With ITV Enrollment Data Crodite

Headcount

Heaucount						Credits					
	18/FA	17/FA	+/- DIFF	% DIFF	% PW		18/FA	17/FA		% DIFF	% PW
Sullivan	0	0	0	No data	No data	Sullivan	0	0	0	No data	No data
Washington	19	15	4	26.7%	18.8%	Washington	161	143	18	12.6%	19.3%
Rolla	193	252	-59	-23.4%	18.4%	Rolla	1567	2206	-639	-28.9%	20.5%
Warrenton	0	0	0	No data	No data	Warrenton	0	0	0	No data	No data
Main Campus	728	988	-260	-26.3%	14.1%	Main Campus	7474	10255	-2781	-27.1%	13.0%

3.3. Student Location

Headcount

	Indistrict	Out of District	Out of State	International
18/FA	611	389	4	3
17/FA	780	530	3	6
+/- DIFF	-169	-141	1	-3
% DIFF	-21.7%	-26.6%	33.3%	-50.0%
% PW	14.0%	17.2%	33.3%	0.0%

5. Programs

5.1. Programs

Headcount

	AA	AAT	AFA	AAS	AS	AC	SP	Visiting Student	Non Degree	Unkn
18/FA	626	8	36	211	51	45	3	7	6	7
17/FA	820	32	43	317	60	52	2	12	5	18
+/- DIFF	-194	-24	-7	-106	-9	-7	1	-5	1	-11
% DIFF	-23.7%	-75.0%	-16.3%	-33.4%	-15.0%	-13.5%	50.0%	-41.7%	20.0%	-61.1%
% PW	21.1%	0.0%	16.1%	9.9%	4.1%	12.5%	50.0%	16.7%	No data	16.7%

Students classed as preadvisement are included in the unknown count.

As a student can be enrolled in more than one program at any time, all active programs are counted for a student.

5.2. Majors

Headcount

	General	Career / Technical	Other
18/FA	721	259	51
17/FA	955	371	60
+/- DIFF	-234	-112	-9
% DIFF	-24.5%	-30.2%	-15.0%
% PW	19.2%	10.7%	27.5%

As a student can be enrolled in more than one program at any time, all active programs are counted for a student.

5.3. Top 10 Programs

Headcount

	18/FA
Associate of Arts	626
Nursing	67
Pre-Engineering	50
Health Information Management	25
Fine Arts	25
Medical Assistant	22
Business	21
Industrial Engineering Tech	17
Education	16
Welding	13

6. Student Demographics

6.1. Student Class

Headcount

Freshman Sophomore Other Freshman Sophomore Other 18/FA 661 308 40 18/FA 8212 3033 321 17/FA 821 17/FA 416 90 10006 4152 786 +/- DIFF -160 -108 -50 +/- DIFF -1794 -1119 -465 % DIFF -26.0% -55.6% -27.0% -59.2% -19.5% % DIFF -17.9% % PW 8.1% % PW 5.2% 19.5% 5.3% 18.8% 8.0%

Credits

Freshman: Less than 30 accumulated credit hours Sophomore: Between 30 and 69 credit hours inclusively Other: More than 69 accumulated credit hours

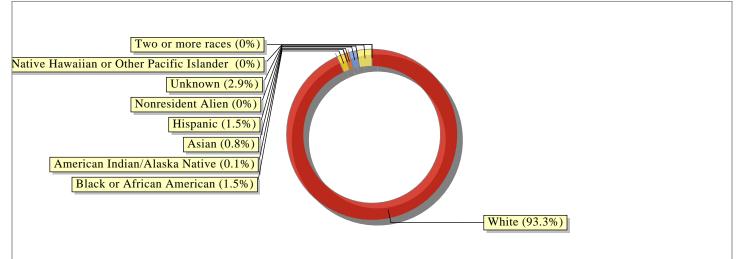
6.2. Race & Ethnicity

Headcount

	18/FA	17/FA	+/- DIFF	% DIFF	% PW
White	941	1257	-316	-25.1%	14.8%
Black or African American	15	8	7	87.5%	50.0%
American Indian/Alaska Native	1	6	-5	-83.3%	No data
Asian	8	11	-3	-27.3%	14.3%
Hispanic	15	29	-14	-48.3%	7.1%
Two or more races	0	0	0	No data	No data
Native Hawaiian or Other Pacific Islander	0	0	0	No data	No data
Nonresident Alien	0	0	0	No data	No data
Unknown	29	16	13	81.3%	16.0%

Race/Ethnicity are now being reported using new U.S. Department of Education categories

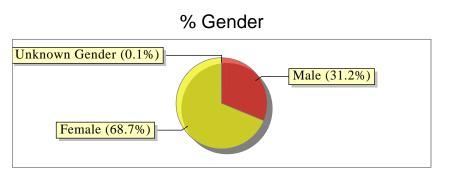
% Ethnicity



6.3. Male and Female

Headcount

	Male	Female	Unknown Gender
18/FA	315	693	1
17/FA	403	924	0
+/- DIFF	-88	-231	1
% DIFF	-21.8%	-25.0%	No data
% PW	19.3%	13.4%	0.0%

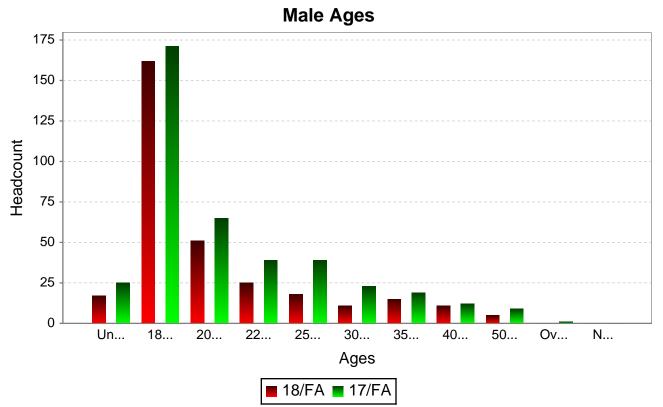


6.4. Male Age Ranges

Headcount

	Under 18	18 - 19	20 - 21	22 - 24	25 - 29	30 - 34	35 - 39	40 - 49	50 - 64	Over 64	Not Known
18/FA	17	162	51	25	18	11	15	11	5	0	0
17/FA	25	171	65	39	39	23	19	12	9	1	0
+/- DIFF	-8	-9	-14	-14	-21	-12	-4	-1	-4	-1	0
% DIFF	-32.0%	-5.3%	-21.5%	-35.9%	-53.8%	-52.2%	-21.1%	-8.3%	-44.4%	-100.0%	No data
% PW	6.3%	21.8%	10.9%	0.0%	20.0%	10.0%	25.0%	120.0%	150.0%	No data	No data

Mean Male Age: 22

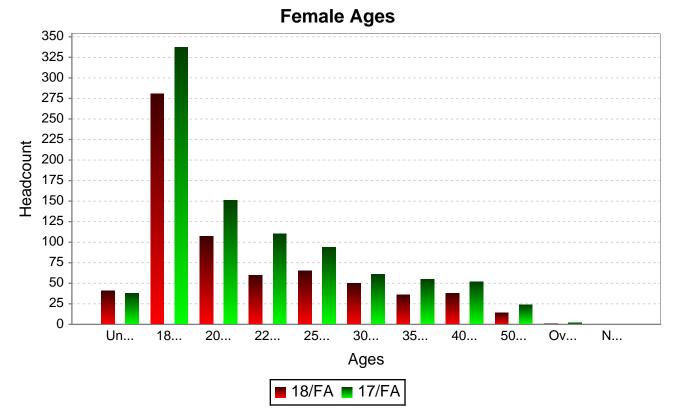


6.5. Female Age Ranges

Female Ages

	Under 18	18 - 19	20 - 21	22 - 24	25 - 29	30 - 34	35 - 39	40 - 49	50 - 64	Over 64	Not Known
18/FA	41	281	107	60	65	50	36	38	14	1	0
17/FA	38	337	151	110	94	61	55	52	24	2	0
+/- DIFF	3	-56	-44	-50	-29	-11	-19	-14	-10	-1	0
% DIFF	7.9%	-16.6%	-29.1%	-45.5%	-30.9%	-18.0%	-34.5%	-26.9%	-41.7%	-50.0%	No data
% PW	7.9%	15.2%	17.6%	22.4%	18.2%	2.0%	2.9%	8.6%	0.0%	0.0%	No data

Mean Female Age: 24



6.6. Student Age Statistics

Mean Student Age: 23

6.7. Senior Citizens

Headcount

	Senior Citizens
18/FA	0
17/FA	0
+/- DIFF	0
% DIFF	No data
% PW	No data