

2018 Fall

Today's date: Mon, 04 Jun 2018
Comparable date: Mon, 05 Jun 2017
Previous week date: Mon, 28 May 2018

This report is only concerned with students enrolled in and courses offering college credit for the current data.

Note: this document is for internal use only.

Quick Enrollment Summary



Days to start of term: 77

Contact

Questions and comments may be directed to the ECC IR department at <u>institutionalresearch@eastcentral.edu</u>, or you may call **Bethany Lohden**, Director of Institutional Research, Assessment and Planning, on 6503.



1. Enrollment

1.1. Total Enrollment

Headcount

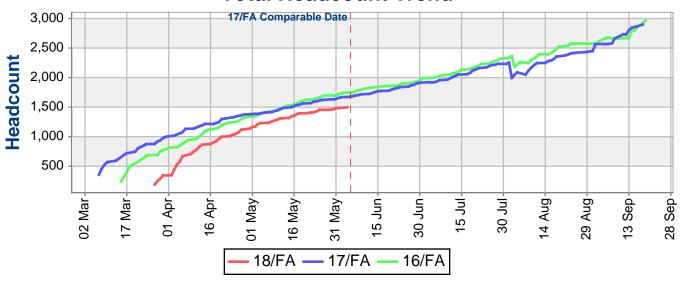
	Total		Total
18/FA	1496	18/FA	16738
17/FA	1674	17/FA	18640
+/- DIFF	-178	+/- DIFF	-1902
% DIFF	-10.6%	% DIFF	-10.2%
% PW	2.8%	% PW	2.1%

Credits

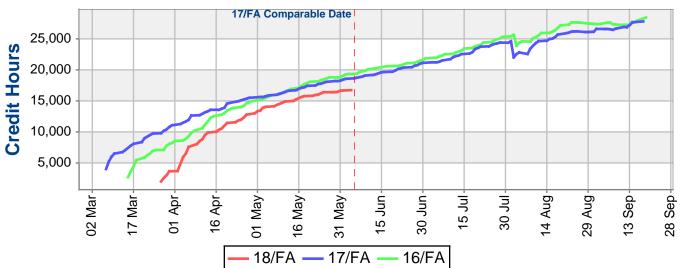
Q. If there are 100 days to go to the start of term and we have enrolled 950 students how do we determine if we are up or down compared to last year?

A. We look to see how many students we enrolled on the 100th day from the start of the same semester last year. This date will be the comparable date. However, if we started enrolling much earlier this semester than last, and a comparable date cannot be

Total Headcount Trend



Total Credit Hours Trend



1.2. FTE

FTE

	FTE
18/FA	1116
17/FA	1243
+/- DIFF	-127
% DIFF	-10.2%
% PW	2.1%

FTE: (Full-time Equivalency) Calculated by dividing total credit hours by 15.

1.3. Day & Evening

Headcount Credits

	Day	Night	Both		Day	Night	Both
18/FA	996	102	398	18/FA	11926	828	3984
17/FA	1077	148	449	17/FA	12648	1223	4770
+/- DIFF	-81	-46	-51	+/- DIFF	-722	-394	-786
% DIFF	-7.5%	-31.1%	-11.4%	% DIFF	-5.7%	-32.3%	-16.5%
% PW	2.5%	7.4%	2.6%	% PW	2.0%	7.1%	1.3%

Day: Student's courses all start between anytime A.M. & 4:59 P.M.

Evening: Student's courses all start between 5:00 P.M & 11:59 P.M.

Both: A combination of day, evening and other classes like arranged ones. Also includes web-based learning.

1.4. Enrollment Status

Headcount Credits

	Full Time	Part Time		Full Time	Part Time
18/FA	858	638	18/FA	12002	4736
17/FA	967	707	17/FA	13424	5216
+/- DIFF	-109	-69	+/- DIFF	-1422	-481
% DIFF	-11.3%	-9.8%	% DIFF	-10.6%	-9.2%
% PW	1.3%	4.9%	% PW	1.2%	4.2%

Full-Time: 12 or more hours; Part-Time: Less than 12 hours

1.5. Paid Status

Headcount Credits

	FT Paid	FT Not Paid	PT Paid	PT Not Paid		FT Paid	FT Not Paid	PT Paid	PT Not Paid
18/FA	157	701	165	473	18/FA	2130	9873	1272	3464
17/FA	372	595	284	423	17/FA	5187	8237	2199	3018
+/- DIFF	-215	106	-119	50	+/- DIFF	-3058	1636	-928	446
% DIFF	-57.8%	17.8%	-41.9%	11.8%	% DIFF	-58.9%	19.9%	-42.2%	14.8%
% PW	0.6%	1.4%	1.9%	6.1%	% PW	0.5%	1.4%	1.0%	5.5%

FT: Full-Time; PT: Part-Time



2. Student Types

2.1. Enrollment by Student Type

Headcount

	18/FA	17/FA	+/- DIFF	% DIFF	% PW
Dual Credit*	15	16	-1	-6.3%	0.0%
Dual Tech Credit*	0	0	0	No data	No data
First Time	361	301	60	19.9%	22.4%
Transfer	71	60	11	18.3%	-26.0%
Continuing	897	1146	-249	-21.7%	-0.2%
Returning	152	151	1	0.7%	1.3%
Total	1496	1674	-178	-10.6%	

Credits

	18/FA	17/FA	+/- DIFF	% DIFF	% PW
Dual Credit*	78	63	15	23.8%	0.0%
Dual Tech Credit*	0	0	0	No data	No data
First Time	4562	4042	520	12.9%	24.8%
Transfer	838	602	237	39.3%	-30.3%
Continuing	9714	12616	-2902	-23.0%	-1.9%
Returning	1545	1317	229	17.4%	-1.0%
Total	16737	18640	-1903	-10.2%	

^{*}Due to the constraints of the above table (see note below), please refer to Section 2.3 for a true representation of dual credit and dual tech credit data.

Note each student type is mutally exclusive of all others; e.g, a dual credit will only be counted in the dual credit category even though the student may also be taking a dual tech credit course.

First Time: Students enrolling in classes for the first time at ECC.

Transfer: Students transfering for the first time to ECC.

Continuing: Students who were enrolled in the previous Spring term and who have returned to take classes this term. Returning: Former ECC students who were not enrolled in the previous Spring term, but who have enrolled in classes this term.

2.2. First Time Degree Seeking Students

Headcount

	First Time Degree Seekers
18/FA	205
17/FA	206
+/- DIFF	-1
% DIFF	-0.5%
% PW	192.9%

To be considered a first time degree seeking student a person must meet the following criteria:

- 1. ECC is the first college they have attended since graduating from high school.
- 2. Current term is their first at ECC after high school graduation. However if it is the Fall term and the student attended the college in the summer of that year then they are still considered 'first time'.
- 3. The student is enrolled in a program that will lead to an award of a certificate or a degree.



2.3. Dual Credit

Headcount

	18/FA	17/FA	+/- DIFF	% DIFF	% PW
Bourbon	15	0	15	No data	0.0%
Union	0	0	0	No data	No data
Washington	0	6	-6	- 100.0%	No data
Steelville	0	0	0	No data	No data
Owensville	0	0	0	No data	No data
New Haven	0	10	-10	- 100.0%	No data
Rolla	0	0	0	No data	No data
Newburg	0	0	0	No data	No data
Sullivan	0	0	0	No data	No data
Borgia	0	0	0	No data	No data
St. Clair	0	0	0	No data	No data
Belle	0	0	0	No data	No data
Cuba	0	0	0	No data	No data
Online	0	0	0	No data	No data
Linn	0	0	0	No data	No data
Dual Tech Credit	0	0	0	No data	No data
Pacific	0	0	0	No data	No data
Vienna	0	0	0	No data	No data
Total	15	16	-1	-6.3%	

Credits

	18/FA	17/FA	+/- DIFF	% DIFF	% PW
Bourbon	57	0	57	No data	0.0%
Union	0	0	0	No data	No data
Washington	0	30	-30	- 100.0%	No data
Steelville	0	0	0	No data	No data
Owensville	0	0	0	No data	No data
New Haven	0	33	-33	- 100.0%	No data
Rolla	0	0	0	No data	No data
Newburg	0	0	0	No data	No data
Sullivan	0	0	0	No data	No data
Borgia	0	0	0	No data	No data
St. Clair	0	0	0	No data	No data
Belle	0	0	0	No data	No data
Cuba	0	0	0	No data	No data
Online	0	0	0	No data	No data
Linn	0	0	0	No data	No data
Dual Tech Credit	0	0	0	No data	No data
Pacific	0	0	0	No data	No data
Vienna	0	0	0	No data	No data
Total	57	63	-6	-9.5%	



3. Locations

3.1. Distance Learning

Headcount Credits

	18/FA	17/FA		% DIFF	% PW		18/FA			% DIFF	% PW
Web Online	677	632	45	7.1%	2.6%	Web Online	3624	2963	661	22.3%	2.5%
Web Hybrid	156	269	-113	-42.0%	0.6%	Web Hybrid	518	970	-452	-46.6%	0.4%
Web Enhanced	0	0	0	No data	No data	Web Enhanced	0	0	0	No data	No data
ITV	0	0	0	No data	No data	ITV	0	0	0	No data	No data

ITV: Instructional Television.

3.2. Campus Enrollment - With ITV Enrollment Data

Headcount Credits

	18/FA	17/FA	+/- DIFF	% DIFF	% PW		18/FA		+/- DIFF	% DIFF	% PW
Sullivan	0	0	0	No data	No data	Sullivan	0	0	0	No data	No data
Washington	23	22	1	4.5%	0.0%	Washington	199	215	-16	-7.4%	0.0%
Rolla	276	312	-36	-11.5%	2.6%	Rolla	2293	2681	-388	-14.5%	2.0%
Warrenton	0	0	0	No data	No data	Warrenton	0	0	0	No data	No data
Main Campus	1034	1231	-197	-16.0%	2.6%	Main Campus	10568	12778	-2211	-17.3%	2.0%

3.3. Student Location

Headcount

	Indistrict	Out of District	Out of State	International
18/FA	855	585	4	4
17/FA	987	669	3	8
+/- DIFF	-132	-84	1	-4
% DIFF	-13.4%	-12.6%	33.3%	-50.0%
% PW	2.4%	3.5%	0.0%	0.0%



5. Programs

5.1. Programs

Headcount

	AA	AAT	AFA	AAS	AS	AC	SP	Visiting Student	Non Degree	Unkn
18/FA	904	12	68	307	61	53	6	18	11	5
17/FA	1028	37	57	382	75	66	2	16	11	28
+/- DIFF	-124	-25	11	-75	-14	-13	4	2	0	-23
% DIFF	-12.1%	-67.6%	19.3%	-19.6%	-18.7%	-19.7%	200.0%	12.5%	0.0%	-82.1%
% PW	6.0%	0.0%	3.0%	3.4%	5.2%	3.9%	50.0%	20.0%	22.2%	-16.7%

Students classed as preadvisement are included in the unknown count.

As a student can be enrolled in more than one program at any time, all active programs are counted for a student.

5.2. Majors

Headcount

	General	Career / Technical	Other
18/FA	1045	366	49
17/FA	1197	450	87
+/- DIFF	-152	-84	-38
% DIFF	-12.7%	-18.7%	-43.7%
% PW	5.7%	4.0%	16.7%

As a student can be enrolled in more than one program at any time, all active programs are counted for a student.

5.3. Top 10 Programs

Headcount

	18/FA
Associate of Arts	894
Nursing	97
Pre-Engineering	61
Fine Arts	39
Health Information Management	37
Music - Fine Arts	29
Business	26
Medical Assistant	25
EMT- Paramedic	21
Industrial Engineering Tech	21



6. Student Demographics

6.1. Student Class

Headcount Credits

	Freshman	Sophomore	Other		Freshman	Sophomore	Other
18/FA	817	566	113	18/FA	9750	6020	968
17/FA	886	634	154	17/FA	10327	6968	1345
+/- DIFF	-69	-68	-41	+/- DIFF	-577	-948	-378
% DIFF	-7.8%	-10.7%	-26.6%	% DIFF	-5.6%	-13.6%	-28.1%
% PW	3.4%	1.3%	6.6%	% PW	2.7%	0.6%	4.5%

Freshman: Less than 30 accumulated credit hours Sophomore: Between 30 and 69 credit hours inclusively

Other: More than 69 accumulated credit hours

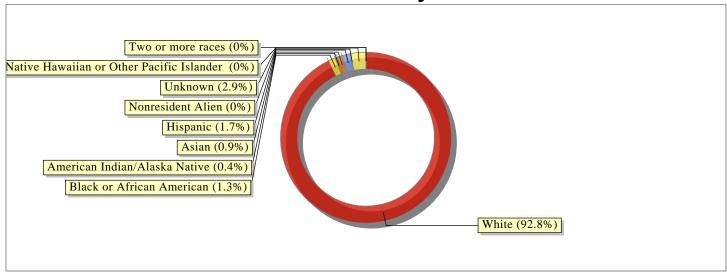
6.2. Race & Ethnicity

Headcount

	18/FA	17/FA	+/- DIFF	% DIFF	% PW
White	1388	1580	-192	-12.2%	2.6%
Black or African American	20	12	8	66.7%	0.0%
American Indian/Alaska Native	6	8	-2	-25.0%	100.0%
Asian	14	15	-1	-6.7%	0.0%
Hispanic	25	35	-10	-28.6%	4.2%
Two or more races	0	0	0	No data	No data
Native Hawaiian or Other Pacific Islander	0	0	0	No data	No data
Nonresident Alien	0	0	0	No data	No data
Unknown	43	24	19	79.2%	4.9%

Race/Ethnicity are now being reported using new U.S. Department of Education categories

% Ethnicity

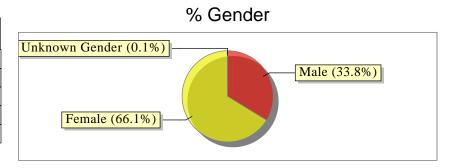




6.3. Male and Female

Headcount

	Male	Female	Unknown Gender
18/FA	505	989	2
17/FA	548	1126	0
+/- DIFF	-43	-137	2
% DIFF	-7.8%	-12.2%	No data
% PW	2.9%	2.8%	0.0%



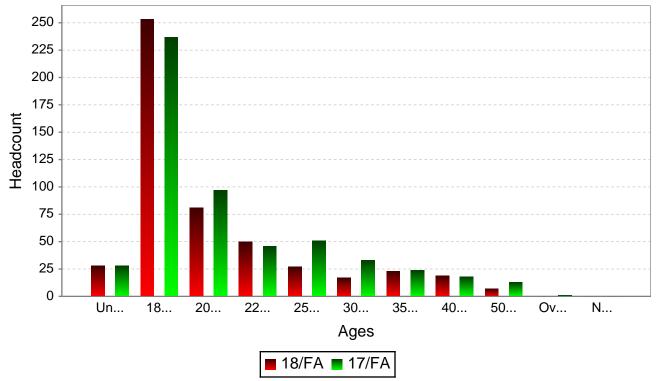
6.4. Male Age Ranges

Headcount

	Under 18	18 - 19	20 - 21	22 - 24	25 - 29	30 - 34	35 - 39	40 - 49	50 - 64	Over 64	Not Known
18/FA	28	253	81	50	27	17	23	19	7	0	0
17/FA	28	237	97	46	51	33	24	18	13	1	0
+/- DIFF	0	16	-16	4	-24	-16	-1	1	-6	-1	0
% DIFF	0.0%	6.8%	-16.5%	8.7%	-47.1%	-48.5%	-4.2%	5.6%	-46.2%	-100.0%	No data
% PW	-3.4%	3.3%	2.5%	4.2%	0.0%	6.3%	4.5%	0.0%	16.7%	No data	No data

Mean Male Age: 22







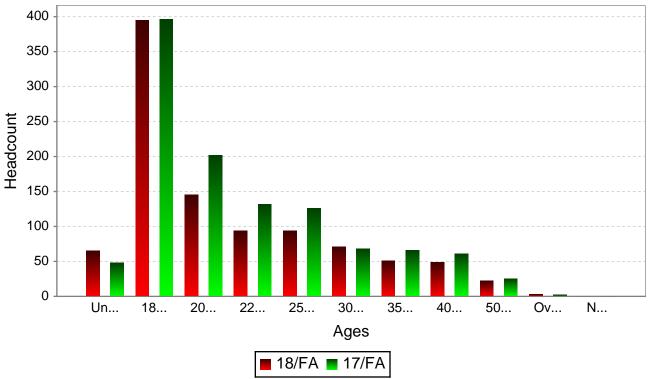
6.5. Female Age Ranges

Female Ages

	Under 18	18 - 19	20 - 21	22 - 24	25 - 29	30 - 34	35 - 39	40 - 49	50 - 64	Over 64	Not Known
18/FA	65	395	145	94	94	71	51	49	22	3	0
17/FA	48	396	202	132	126	68	66	61	25	2	0
+/- DIFF	17	-1	-57	-38	-32	3	-15	-12	-3	1	0
% DIFF	35.4%	-0.3%	-28.2%	-28.8%	-25.4%	4.4%	-22.7%	-19.7%	-12.0%	50.0%	No data
% PW	-5.8%	3.7%	1.4%	3.3%	5.6%	1.4%	2.0%	4.3%	10.0%	50.0%	No data

Mean Female Age: 26





6.6. Student Age Statistics

Mean Student Age: 25

6.7. Senior Citizens

Headcount

	Senior Citizens
18/FA	0
17/FA	0
+/- DIFF	0
% DIFF	No data
% PW	No data