2019 Spring

Today's date:Mon, 26 Nov 2018Comparable date:Tue, 28 Nov 2017Previous week date:Mon, 19 Nov 2018

This report is only concerned with students enrolled in and courses offering college credit for the current data.

Note: this document is for internal use only.

Quick Enrollment Summary



Days to start of term: 49

Contact

Questions and comments may be directed to the ECC IR department at <u>institutionalresearch@eastcentral.edu</u>, or you may call **Bethany Lohden**, Director of Institutional Research, Assessment and Planning, on 6503.

1. Enrollment

1.1. Total Enrollment

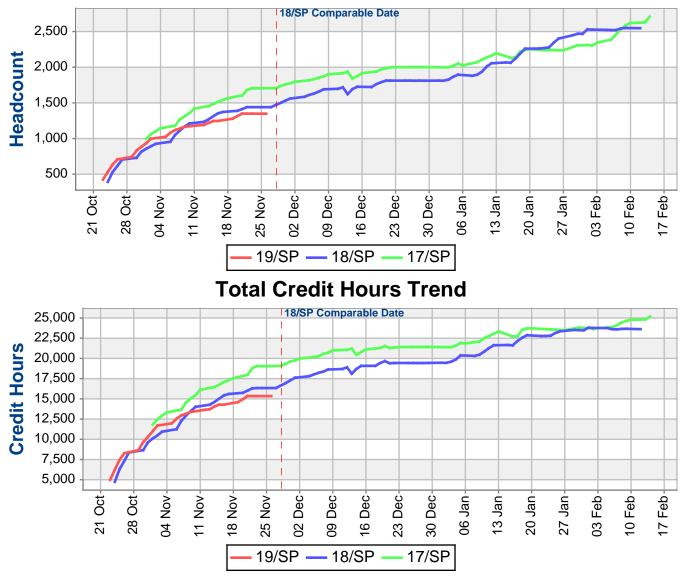
Headcount

	Total		Total
19/SP	1349	19/SP	15343
18/SP	1471	18/SP	16642
+/- DIFF	-122	+/- DIFF	-1300
% DIFF	-8.3%	% DIFF	-7.8%
% PW	5.5%	% PW	5.1%

Credits

Q. If there are 100 days to go to the start of term and we have enrolled 950 students how do we determine if we are up or down compared to last year?

A. We look to see how many students we enrolled on the 100th day from the start of the same semester last year. This date will be the comparable date. However, if we started enrolling much earlier this semester than last, and a comparable date cannot be



Total Headcount Trend

1.2. FTE

FTE

	FTE
19/SP	1023
18/SP	1110
+/- DIFF	-87
% DIFF	-7.8%
% PW	5.1%

FTE: (Full-time Equivalency) Calculated by dividing total credit hours by 15.

1.3. Day & Evening

Headcount

	Day	Night	Both		Day	Night	Both
19/SP	923	84	342	19/SP	11098	689	3556
18/SP	955	123	393	18/SP	11412	920	4310
+/- DIFF	-32	-39	-51	+/- DIFF	-314	-231	-754
% DIFF	-3.4%	-31.7%	-13.0%	% DIFF	-2.8%	-25.1%	-17.5%
% PW	4.8%	7.7%	6.9%	% PW	4.6%	7.2%	6.3%

Credits

Day: Student's courses all start between anytime A.M. & 4:59 P.M.

Evening: Student's courses all start between 5:00 P.M & 11:59 P.M.

Both: A combination of day, evening and other classes like arranged ones. Also includes web-based learning.

1.4. Enrollment Status

Headcount			Credits			
	Full Time	Part Time		Full Time	Part Time	
19/SP	788	561	19/SP	11005	4338	
18/SP	861	610	18/SP	12064	4578	
+/- DIFF	-73	-49	+/- DIFF	-1059	-240	
% DIFF	-8.5%	-8.0%	% DIFF	-8.8%	-5.3%	
% PW	3.7%	8.1%	% PW	3.9%	8.4%	

Full-Time: 12 or more hours; Part-Time: Less than 12 hours

1.5. Paid Status

Headcount

Credits FT Not PT Not FT Not PT Not FT Paid PT Paid FT Paid PT Paid Paid Paid Paid Paid 19/SP 627 325 19/SP 8738 1740 161 236 2268 2598 18/SP 249 612 127 483 18/SP 3514 8550 976 3602 +/- DIFF 378 -247 +/- DIFF 5223 -451 198 -6282 1622 -1862 % DIFF 151.8% -73.7% 155.9% -51.1% % DIFF 148.6% -73.5% 166.1% -51.7% % PW 2.3% 9.5% 8.3% 7.8% % PW 2.3% 10.3% 7.9% 9.0%

FT: Full-Time; PT: Part-Time

2. Student Types

2.1. Enrollment by Student Type

Headcount

	19/SP	18/SP	+/- DIFF	% DIFF	% PW		19/SP	18/SP	+/- DIFF	% DIFF	% PW
Dual Credit*	1	0	1	No data	No data	Dual Credit*	8	0	8	No data	No data
Dual Tech Credit*	0	0	0	No data	No data	Dual Tech Credit*	0	0	0	No data	No data
First Time	60	52	8	15.4%	11.1%	First Time	653	564	90	15.9%	11.1%
Transfer	18	37	-19	-51.4%	5.9%	Transfer	202	382	-180	-47.1%	6.3%
Continuing	1177	1278	-101	-7.9%	4.4%	Continuing	13696	14771	-1075	-7.3%	4.2%
Returning	93	104	-11	-10.6%	14.8%	Returning	783	925	-143	-15.4%	14.8%
Total	1349	1471	-122	-8.3%		Total	15342	16642	-1300	-7.8%	

Credits

*Due to the constraints of the above table (see note below), please refer to Section 2.3 for a true representation of dual credit and dual tech credit data.

Note each student type is mutally exclusive of all others; e.g, a dual credit will only be counted in the dual credit category even though the student may also be taking a dual tech credit course.

First Time: Students enrolling in classes for the first time at ECC.

Transfer: Students transfering for the first time to ECC.

Continuing: Students who were enrolled in the previous Fall term and who have returned to take classes this term. Returning: Former ECC students who were not enrolled in the previous Fall term, but who have enrolled in classes this term.

2.2. First Time Degree Seeking Students

Headcount

	First Time Degree Seekers
19/SP	36
18/SP	31
+/- DIFF	5
% DIFF	16.1%
% PW	9.1%

To be considered a first time degree seeking student a person must meet the following criteria:

1. ECC is the first college they have attended since graduating from high school.

2. Current term is their first at ECC after high school graduation. However if it is the Fall term and the student attended the college in the summer of that year then they are still considered 'first time'.

3. The student is enrolled in a program that will lead to an award of a certificate or a degree.

2.3. Dual Credit

Headcount						Credits					
	19/SP	18/SP	+/- DIFF	% DIFF	% PW		19/SP	18/SP	+/- DIFF	% DIFF	% PW
Bourbon	0	0	0	No data	No data	Bourbon	0	0	0	No data	No data
Union	0	0	0	No data	No data	Union	0	0	0	No data	No data
Washington	0	0	0	No data	No data	Washington	0	0	0	No data	No data
Steelville	0	0	0	No data	No data	Steelville	0	0	0	No data	No data
Owensville	0	0	0	No data	No data	Owensville	0	0	0	No data	No data
New Haven	0	0	0	No data	No data	New Haven	0	0	0	No data	No data
Rolla	0	0	0	No data	No data	Rolla	0	0	0	No data	No data
Newburg	0	0	0	No data	No data	Newburg	0	0	0	No data	No data
Sullivan	0	0	0	No data	No data	Sullivan	0	0	0	No data	No data
Borgia	0	0	0	No data	No data	Borgia	0	0	0	No data	No data
St. Clair	0	0	0	No data	No data	St. Clair	0	0	0	No data	No data
Belle	0	0	0	No data	No data	Belle	0	0	0	No data	No data
Cuba	0	0	0	No data	No data	Cuba	0	0	0	No data	No data
Online	0	0	0	No data	No data	Online	0	0	0	No data	No data
Linn	1	0	1	No data	No data	Linn	5	0	5	No data	No data
Dual Tech Credit	0	0	0	No data	No data	Dual Tech Credit	0	0	0	No data	No data
Pacific	0	0	0	No data	No data	Pacific	0	0	0	No data	No data
Vienna	0	0	0	No data	No data	Vienna	0	0	0	No data	No data
Total	1	0	1	No data		Total	5	0	5	No data	

3. Locations

3.1. Distance Learning

Headcount

19/SP % PW +/-% DIFF 18/SP +/-% 19/SP 18/SP % PW DIFF DIFF DIFF Web Online 603 Web Online 3192 5.6% 670 -67 -10.0% 6.2% 3532 -340 -9.6% Web Hybrid 5 Web Hybrid 132 127 3.9% 4.8% 560 427 133 31.1% 5.7% Web Enhanced 0 0 No data No data Web Enhanced 0 0 No data No data 0 0 No data No data ITV No data No data ITV 0 0 0 0 0 0

Credits

Credite

ITV: Instructional Television.

3.2. Campus Enrollment - With ITV Enrollment Data

Headcount

neaucount						Cieuns					
	19/SP	18/SP	+/- DIFF	% DIFF	% PW		19/SP	18/SP	+/- DIFF	% DIFF	% PW
Sullivan	0	0	0	No data	No data	Sullivan	0	0	0	No data	No data
Washington	23	21	2	9.5%	0.0%	Washington	218	225	-7	-3.1%	0.0%
Rolla	195	259	-64	-24.7%	7.1%	Rolla	1634	2134	-500	-23.4%	6.7%
Warrenton	0	0	0	No data	No data	Warrenton	0	0	0	No data	No data
Main Campus	977	1096	-119	-10.9%	4.9%	Main Campus	9857	10860	-1004	-9.2%	4.7%

3.3. Student Location

Headcount

	Indistrict	Out of District	Out of State	International
19/SP	811	523	7	8
18/SP	848	594	3	4
+/- DIFF	-37	-71	4	4
% DIFF	-4.4%	-12.0%	133.3%	100.0%
% PW	5.6%	5.4%	0.0%	0.0%

5. Programs

5.1. Programs

Headcount

	AA	AAT	AFA	AAS	AS	AC	SP	Visiting Student	Non Degree	Unkn
19/SP	781	50	66	280	52	67	1	6	8	1
18/SP	884	27	60	337	77	63	3	7	11	9
+/- DIFF	-103	23	6	-57	-25	4	-2	-1	-3	-8
% DIFF	-11.7%	85.2%	10.0%	-16.9%	-32.5%	6.3%	-66.7%	-14.3%	-27.3%	-88.9%
% PW	3.9%	0.0%	6.5%	8.5%	8.3%	3.1%	0.0%	20.0%	0.0%	0.0%

Students classed as preadvisement are included in the unknown count.

As a student can be enrolled in more than one program at any time, all active programs are counted for a student.

5.2. Majors

Headcount

	General	Career / Technical	Other
19/SP	949	348	36
18/SP	1048	403	54
+/- DIFF	-99	-55	-18
% DIFF	-9.4%	-13.6%	-33.3%
% PW	4.1%	7.4%	9.1%

As a student can be enrolled in more than one program at any time, all active programs are counted for a student.

5.3. Top 10 Programs

Headcount

	19/SP
Associate of Arts	781
Nursing	81
Education	55
Pre-Engineering	52
Fine Arts	42
EMT- Paramedic	41
Health Information Management	34
Medical Assistant	31
Music - Fine Arts	24
HVACR	19

6. Student Demographics

6.1. Student Class

Headcount

Credits

	Freshman	Sophomore	Other		Freshman	Sophomore	Other
19/SP	810	447	92	19/SP	9808	4721	814
18/SP	859	500	112	18/SP	10214	5429	1000
+/- DIFF	-49	-53	-20	+/- DIFF	-406	-708	-186
% DIFF	-5.7%	-10.6%	-17.9%	% DIFF	-4.0%	-13.0%	-18.6%
% PW	5.6%	5.2%	5.7%	% PW	5.2%	4.6%	6.4%

Freshman: Less than 30 accumulated credit hours Sophomore: Between 30 and 69 credit hours inclusively Other: More than 69 accumulated credit hours

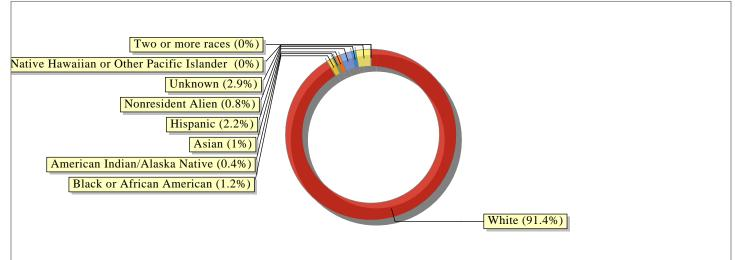
6.2. Race & Ethnicity

Headcount

	19/SP	18/SP	+/- DIFF	% DIFF	% PW
White	1233	1381	-148	-10.7%	5.4%
Black or African American	16	14	2	14.3%	14.3%
American Indian/Alaska Native	6	8	-2	-25.0%	20.0%
Asian	14	13	1	7.7%	0.0%
Hispanic	30	29	1	3.4%	3.4%
Two or more races	0	0	0	No data	No data
Native Hawaiian or Other Pacific Islander	0	0	0	No data	No data
Nonresident Alien	11	0	11	No data	0.0%
Unknown	39	26	13	50.0%	8.3%

Race/Ethnicity are now being reported using new U.S. Department of Education categories

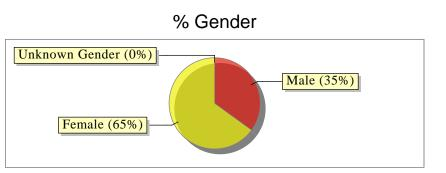
% Ethnicity



6.3. Male and Female

Headcount

	Male	Female	Unknown Gender
19/SP	472	877	0
18/SP	489	982	0
+/- DIFF	-17	-105	0
% DIFF	-3.5%	-10.7%	No data
% PW	7.3%	4.5%	No data

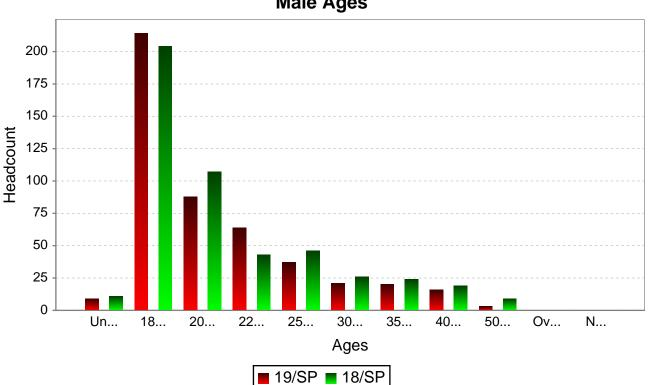


6.4. Male Age Ranges

Headcount

	Under 18	18 - 19	20 - 21	22 - 24	25 - 29	30 - 34	35 - 39	40 - 49	50 - 64	Over 64	Not Known
19/SP	9	214	88	64	37	21	20	16	3	0	0
18/SP	11	204	107	43	46	26	24	19	9	0	0
+/- DIFF	-2	10	-19	21	-9	-5	-4	-3	-6	0	0
% DIFF	-18.2%	4.9%	-17.8%	48.8%	-19.6%	-19.2%	-16.7%	-15.8%	-66.7%	No data	No data
% PW	28.6%	5.4%	3.5%	23.1%	5.7%	0.0%	0.0%	6.7%	50.0%	No data	No data

Mean Male Age: 22



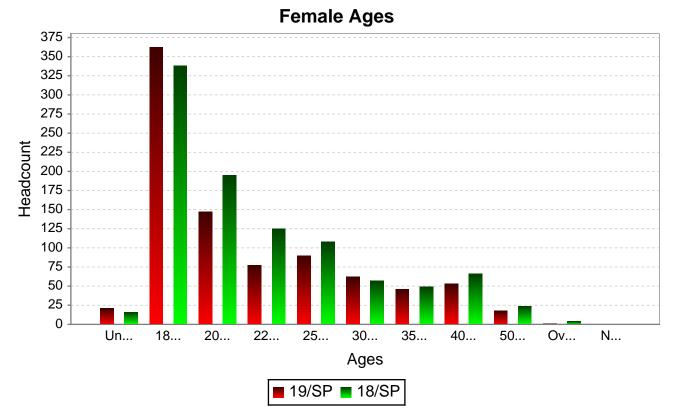
Male Ages

6.5. Female Age Ranges

Female Ages

	Under 18	18 - 19	20 - 21	22 - 24	25 - 29	30 - 34	35 - 39	40 - 49	50 - 64	Over 64	Not Known
19/SP	21	362	147	77	90	62	46	53	18	1	0
18/SP	16	338	195	125	108	57	49	66	24	4	0
+/- DIFF	5	24	-48	-48	-18	5	-3	-13	-6	-3	0
% DIFF	31.3%	7.1%	-24.6%	-38.4%	-16.7%	8.8%	-6.1%	-19.7%	-25.0%	-75.0%	No data
% PW	16.7%	3.7%	3.5%	8.5%	5.9%	1.6%	7.0%	1.9%	5.9%	0.0%	No data

Mean Female Age: 24



6.6. Student Age Statistics

Mean Student Age: 24

6.7. Senior Citizens

Headcount

	Senior Citizens
19/SP	0
18/SP	0
+/- DIFF	0
% DIFF	No data
% PW	No data