

2019 Fall

Today's date: Mon, 25 Mar 2019
Comparable date: Mon, 09 Apr 2018
Previous week date: Mon, 18 Mar 2019

This report is only concerned with students enrolled in and courses offering college credit for the current data.

Note: this document is for internal use only.

Quick Enrollment Summary



Days to start of term: 147

Contact

Questions and comments may be directed to the ECC IR department at <u>institutionalresearch@eastcentral.edu</u>, or you may call **Bethany Lohden**, Director of Institutional Research, Assessment and Planning, on 6503.



1. Enrollment

1.1. Total Enrollment

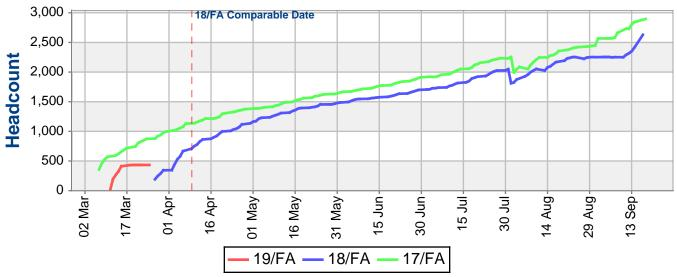
Headcount Credits

	Total		Total
19/FA	433	19/FA	4845
18/FA	708	18/FA	8042
+/- DIFF	-275	+/- DIFF	-3198
% DIFF	-38.8%	% DIFF	-39.8%
% PW	0.7%	% PW	0.5%

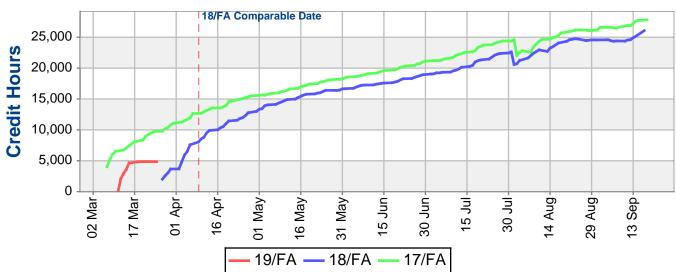
Q. If there are 100 days to go to the start of term and we have enrolled 950 students how do we determine if we are up or down compared to last year?

A. We look to see how many students we enrolled on the 100th day from the start of the same semester last year. This date will be the comparable date. However, if we started enrolling much earlier this semester than last, and a comparable date cannot be





Total Credit Hours Trend



1.2. FTE

FTE

	FTE
19/FA	323
18/FA	536
+/- DIFF	-213
% DIFF	-39.8%
% PW	0.5%

FTE: (Full-time Equivalency) Calculated by dividing total credit hours by 15.

1.3. Day & Evening

Headcount Credits

	Day	Night	Both		Day	Night	Both
19/FA	310	18	105	19/FA	3528	169	1148
18/FA	503	41	164	18/FA	5952	334	1756
+/- DIFF	-193	-23	-59	+/- DIFF	-2424	-165	-608
% DIFF	-38.4%	-56.1%	-36.0%	% DIFF	-40.7%	-49.4%	-34.6%
% PW	0.6%	5.9%	0.0%	% PW	0.3%	7.6%	-0.2%

Day: Student's courses all start between anytime A.M. & 4:59 P.M.

Evening: Student's courses all start between 5:00 P.M & 11:59 P.M.

Both: A combination of day, evening and other classes like arranged ones. Also includes web-based learning.

1.4. Enrollment Status

Headcount Credits

	Full Time	Part Time		Full Time	Part Time
19/FA	229	204	19/FA	3164	1681
18/FA	408	300	18/FA	5686	2357
+/- DIFF	-179	-96	+/- DIFF	-2522	-676
% DIFF	-43.9%	-32.0%	% DIFF	-44.3%	-28.7%
% PW	0.9%	0.5%	% PW	0.7%	0.1%

Full-Time: 12 or more hours; Part-Time: Less than 12 hours

1.5. Paid Status

Headcount Credits

	FT Paid	FT Not Paid	PT Paid	PT Not Paid		FT Paid	FT Not Paid	PT Paid	PT Not Paid
19/FA	0	229	5	199	19/FA	0	3164	34	1647
18/FA	2	406	5	295	18/FA	29	5656	28	2329
+/- DIFF	-2	-177	0	-96	+/- DIFF	-29	-2492	6	-682
% DIFF	-100.0%	-43.6%	0.0%	-32.5%	% DIFF	-100.0%	-44.1%	21.4%	-29.3%
% PW	No data	0.9%	0.0%	0.5%	% PW	No data	0.7%	0.0%	0.1%

FT: Full-Time; PT: Part-Time



2. Student Types

2.1. Enrollment by Student Type

Headcount

	19/FA	18/FA	+/- DIFF	% DIFF	% PW
Dual Credit*	0	0	0	No data	No data
Dual Tech Credit*	0	0	0	No data	No data
First Time	1	96	-95	-99.0%	0.0%
Transfer	2	33	-31	-93.9%	0.0%
Continuing	425	523	-98	-18.7%	0.7%
Returning/R e-Admitted	5	56	-51	-91.1%	0.0%
Total	433	708	-275	-38.8%	

Credits

	19/FA	A 18/FA +/- DIFF		% DIFF	% PW
Dual Credit*	0	0	0	No data	No data
Dual Tech Credit*	0	0	0	No data	No data
First Time	12	1260	-1248	-99.0%	0.0%
Transfer	19	433	-414	-95.6%	0.0%
Continuing	4775	5797	-1022	-17.6%	0.5%
Returning/R e-Admitted	38	552	-514	-93.0%	0.0%
Total	4844	8042	-3198	-39.8%	

^{*}Due to the constraints of the above table (see note below), please refer to Section 2.3 for a true representation of dual credit and dual tech credit data.

Note each student type is mutally exclusive of all others; e.g, a dual credit will only be counted in the dual credit category even though the student may also be taking a dual tech credit course.

First Time: Students enrolling in classes for the first time at ECC.

Transfer: Students transfering for the first time to ECC.

Continuing: Students who were enrolled in the previous Spring term and who have returned to take classes this term. Returning: Former ECC students who were not enrolled in the previous Spring term, but who have enrolled in classes this term.

2.2. First Time Degree Seeking Students

Headcount

	First Time Degree Seekers
19/FA	1
18/FA	24
+/- DIFF	-23
% DIFF	-95.8%
% PW	0.0%

To be considered a first time degree seeking student a person must meet the following criteria:

- 1. ECC is the first college they have attended since graduating from high school.
- 2. Current term is their first at ECC after high school graduation. However if it is the Fall term and the student attended the college in the summer of that year then they are still considered 'first time'.
- 3. The student is enrolled in a program that will lead to an award of a certificate or a degree.



2.3. Dual Credit

Headcount

	19/FA	18/FA	+/- DIFF	% DIFF	% PW
Bourbon	0	0	0	No data	No data
Union	0	0	0	No data	No data
Washington	0	0	0	No data	No data
Steelville	0	0	0	No data	No data
Owensville	0	0	0	No data	No data
New Haven	0	0	0	No data	No data
Rolla	0	0	0	No data	No data
Newburg	0	0	0	No data	No data
Sullivan	0	0	0	No data	No data
Borgia	0	0	0	No data	No data
St. Clair	0	0	0	No data	No data
Belle	0	0	0	No data	No data
Cuba	0	0	0	No data	No data
Online	0	0	0	No data	No data
Linn	0	0	0	No data	No data
Dual Tech Credit	0	0	0	No data	No data
Pacific	0	0	0	No data	No data
Vienna	0	0	0	No data	No data
Total	0	0	0	No data	

Credits

	19/FA	18/FA	+/- DIFF	% DIFF	% PW
Bourbon	0	0	0	No data	No data
Union	0	0	0	No data	No data
Washington	0	0	0	No data	No data
Steelville	0	0	0	No data	No data
Owensville	0	0	0	No data	No data
New Haven	0	0	0	No data	No data
Rolla	0	0	0	No data	No data
Newburg	0	0	0	No data	No data
Sullivan	0	0	0	No data	No data
Borgia	0	0	0	No data	No data
St. Clair	0	0	0	No data	No data
Belle	0	0	0	No data	No data
Cuba	0	0	0	No data	No data
Online	0	0	0	No data	No data
Linn	0	0	0	No data	No data
Dual Tech Credit	0	0	0	No data	No data
Pacific	0	0	0	No data	No data
Vienna	0	0	0	No data	No data
Total	0	0	0	No data	



3. Locations

3.1. Distance Learning

Headcount Credits

	19/FA	18/FA		% DIFF	% PW		19/FA		+/- DIFF	% DIFF	% PW
Web Online	235	317	-82	-25.9%	0.9%	Web Online	1227	1675	-448	-26.7%	0.5%
Web Hybrid	45	86	-41	-47.7%	2.3%	Web Hybrid	144	295	-151	-51.2%	2.1%
Web Enhanced	7	0	7	No data	0.0%	Web Enhanced	21	0	21	No data	0.0%
ITV	0	0	0	No data	No data	ITV	0	0	0	No data	No data

ITV: Instructional Television.

3.2. Campus Enrollment - With ITV Enrollment Data

Headcount Credits

	19/FA	18/FA	+/- DIFF	% DIFF	% PW		19/FA	18/FA	+/- DIFF	% DIFF	% PW
Sullivan	0	0	0	No data	No data	Sullivan	0	0	0	No data	No data
Washington	0	14	-14	- 100.0 %	No data	Washington	0	118	-118	- 100.0 %	No data
Rolla	83	137	-54	-39.4%	0.0%	Rolla	672	1104	-432	-39.1%	0.0%
Warrenton	0	0	0	No data	No data	Warrenton	0	0	0	No data	No data
Main Campus	304	511	-207	-40.5%	1.0%	Main Campus	2862	5148	-2286	-44.4%	0.6%

3.3. Student Location

Headcount

	Indistrict	Out of District	Out of State	International
19/FA	248	181	2	2
18/FA	424	275	3	4
+/- DIFF	-176	-94	-1	-2
% DIFF	-41.5%	-34.2%	-33.3%	-50.0%
% PW	0.4%	1.1%	0.0%	0.0%



5. Programs

5.1. Programs

Headcount

	AA	AAT	AFA	AAS	AS	AC	SP	Visiting Student	Non Degree	Unkn
19/FA	230	21	21	137	13	11	1	2	0	0
18/FA	423	7	27	164	39	32	1	4	0	5
+/- DIFF	-193	14	-6	-27	-26	-21	0	-2	0	-5
% DIFF	-45.6%	200.0%	-22.2%	-16.5%	-66.7%	-65.6%	0.0%	-50.0%	No data	-100.0%
% PW	0.4%	5.0%	-4.5%	1.5%	0.0%	0.0%	0.0%	0.0%	No data	No data

Students classed as preadvisement are included in the unknown count.

As a student can be enrolled in more than one program at any time, all active programs are counted for a student.

5.2. Majors

Headcount

	General	Career / Technical	Other
19/FA	285	149	3
18/FA	496	197	28
+/- DIFF	-211	-48	-25
% DIFF	-42.5%	-24.4%	-89.3%
% PW	0.4%	1.4%	0.0%

As a student can be enrolled in more than one program at any time, all active programs are counted for a student.

5.3. Top 10 Programs

Headcount

	19/FA
Associate of Arts	1152
Nursing	81
Education	68
Pre-Engineering	62
EMT- Paramedic	60
Health Information Management	51
Industrial Engineering Tech	49
Fine Arts	48
Business	42
Medical Assistant	38



6. Student Demographics

6.1. Student Class

Headcount Credits

	Freshman	Sophomore	Other		Freshman	Sophomore	Other
19/FA	229	173	31	19/FA	2844	1699	302
18/FA	433	245	30	18/FA	5357	2434	251
+/- DIFF	-204	-72	1	+/- DIFF	-2513	-736	51
% DIFF	-47.1%	-29.4%	3.3%	% DIFF	-46.9%	-30.2%	20.3%
% PW	1.3%	-0.6%	3.3%	% PW	1.2%	-0.8%	1.0%

Freshman: Less than 30 accumulated credit hours Sophomore: Between 30 and 69 credit hours inclusively

Other: More than 69 accumulated credit hours

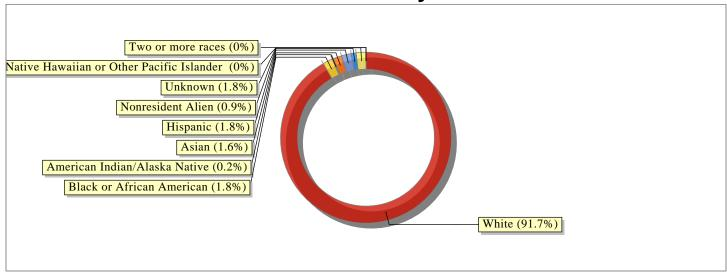
6.2. Race & Ethnicity

Headcount

	19/FA	18/FA	+/- DIFF	% DIFF	% PW
White	397	669	-272	-40.7%	0.8%
Black or African American	8	8	0	0.0%	0.0%
American Indian/Alaska Native	1	0	1	No data	0.0%
Asian	7	5	2	40.0%	0.0%
Hispanic	8	9	-1	-11.1%	0.0%
Two or more races	0	0	0	No data	No data
Native Hawaiian or Other Pacific Islander	0	0	0	No data	No data
Nonresident Alien	4	0	4	No data	0.0%
Unknown	8	17	-9	-52.9%	0.0%

Race/Ethnicity are now being reported using new U.S. Department of Education categories

% Ethnicity

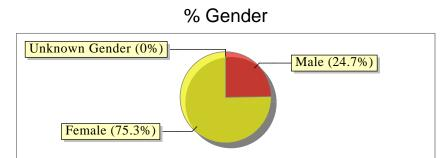




6.3. Male and Female

Headcount

	Male	Female	Unknown Gender
19/FA	107	326	0
18/FA	203	504	1
+/- DIFF	-96	-178	-1
% DIFF	-47.3%	-35.3%	-100.0%
% PW	1.9%	0.3%	No data



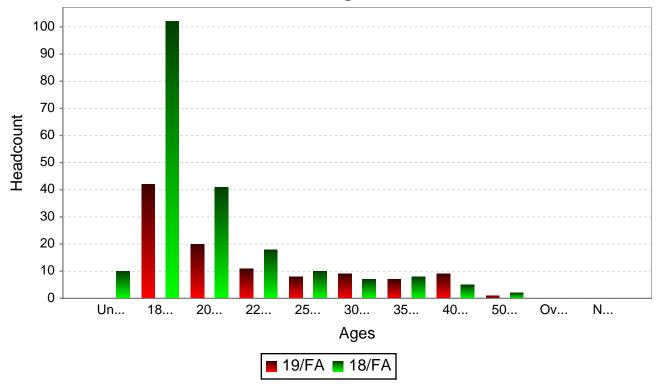
6.4. Male Age Ranges

Headcount

	Under 18	18 - 19	20 - 21	22 - 24	25 - 29	30 - 34	35 - 39	40 - 49	50 - 64	Over 64	Not Known
19/FA	0	42	20	11	8	9	7	9	1	0	0
18/FA	10	102	41	18	10	7	8	5	2	0	0
+/- DIFF	-10	-60	-21	-7	-2	2	-1	4	-1	0	0
% DIFF	-100.0%	-58.8%	-51.2%	-38.9%	-20.0%	28.6%	-12.5%	80.0%	-50.0%	No data	No data
% PW	No data	0.0%	5.3%	10.0%	0.0%	0.0%	0.0%	0.0%	0.0%	No data	No data

Mean Male Age: 25







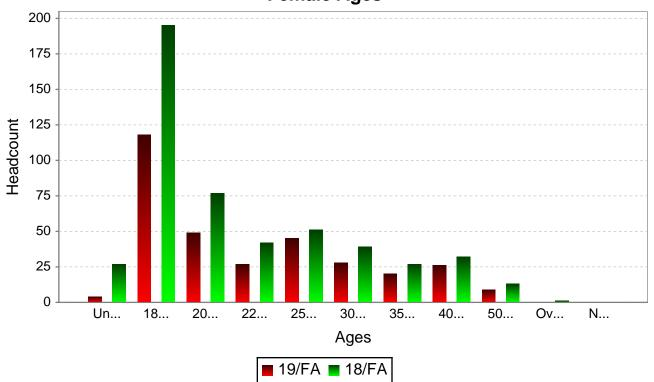
6.5. Female Age Ranges

Female Ages

	Under 18	18 - 19	20 - 21	22 - 24	25 - 29	30 - 34	35 - 39	40 - 49	50 - 64	Over 64	Not Known
19/FA	4	118	49	27	45	28	20	26	9	0	0
18/FA	27	195	77	42	51	39	27	32	13	1	0
+/- DIFF	-23	-77	-28	-15	-6	-11	-7	-6	-4	-1	0
% DIFF	-85.2%	-39.5%	-36.4%	-35.7%	-11.8%	-28.2%	-25.9%	-18.8%	-30.8%	-100.0%	No data
% PW	0.0%	-0.8%	2.1%	3.8%	-2.2%	0.0%	5.3%	0.0%	0.0%	No data	No data

Mean Female Age: 26





6.6. Student Age Statistics

Mean Student Age: 25

6.7. Senior Citizens

Headcount

	Senior Citizens
19/FA	0
18/FA	0
+/- DIFF	0
% DIFF	No data
% PW	No data