

2022 Summer Census Enrollment Report

Today's date: Fri, 17 Jun 2022 Comparable date: Mon, 14 Jun 2021

This report is only concerned with students enrolled in and courses offering college credit for the current data.

1.1. Total Enrollment

Headcount Credits

	Total		Total
22/SU	600	22/SU	2808
21/SU	663	21/SU	3122
+/- DIFF	-63	+/- DIFF	-314
% DIFF	-9.5%	% DIFF	-10.1%

1.2. FTE

FTE

	FTE
22/SU	468
21/SU	520
+/- DIFF	-52
% DIFF	-10.1%

FTE: (Full-time Equivalency) Calculated by dividing total credit hours by 6.

1.3. Day & Evening

Headcount Credits

	Day	Night	Both		Day	Night	Both
22/SU	96	13	491	22/SU	454	42	2313
21/SU	71	22	570	21/SU	344	90	2689
+/- DIFF	25	-9	-79	+/- DIFF	110	-48	-376
% DIFF	35.2%	-40.9%	-13.9%	% DIFF	32.0%	-53.3%	-14.0%

Day: Student's courses <u>all</u> start between anytime A.M. & 4:59 P.M. Evening: Student's courses all start between 5:00 P.M & 11:59 P.M.

Both: A combination of day and evening courses.

All 3 categories include data on courses without set class times like distance learning courses.

1.4. Enrollment Status

Headcount Credits

	Full Time	Part Time		Full Time	Part Time
22/SU	259	341	22/SU	1746	1062
21/SU	315	348	21/SU	2098	1024
+/- DIFF	-56	-7	+/- DIFF	-352	38
% DIFF	-17.8%	-2.0%	% DIFF	-16.8%	3.7%

Full-Time: 6 or more hours
Part-Time: Less than 6 hours



2. Student Types

2.1. Enrollment by Student Types

Headcount

	22/SU	21/SU	+/- Diff	% Diff
Dual Credit*	0	0	0	0.0%
Dual Tech Credit*	0	0	0	0.0%
First Time	90	83	7	8.4%
Transfer	32	56	-24	-42.9%
Continuing	398	411	-13	-3.2%
Returning/Re- Admitted	80	113	-33	-29.2%
Total	600	663	-63	-9.5%

Credits

	22/SU	21/SU	+/- Diff	% Diff
Dual Credit*	0	0	0	0.0%
Dual Tech Credit*	0	0	0	0.0%
First Time	405	406	-1	-0.2%
Transfer	145	2405.5	-95.5	-39.7%
Continuing	1882	1990.5	-108.5	-5.5%
Returning/Re- Admitted	376	485	-109	-22.5%
Total	2808	3122	-314	-10.1%

^{*}Due to the constraints of the above table (see note below), please refer to Section 2.3 for a true representation of dual credit and dual tech credit data.

Note each student type is mutually exclusive of all others, e.g., a dual credit will only be counted in the dual credit category even though the student may also be taking a dual tech credit course.

First Time: Students enrolling in classes for the first time at ECC.

Transfer: Students transferring for the first time to ECC.

Continuing: Students who were enrolled in the previous spring term and who have returned to take classes this term.

Returning: Former ECC students who were not enrolled in the previous spring term, but who have enrolled in classes this term.

2.2. First Time Degree Seeking Students

Headcount

	First Time Degree Seekers
22/SU	46
21/SU	42
+/- DIFF	4
% DIFF	9.5%

To be considered a first time degree seeking student a person must meet the following criteria:

- 1. ECC is the first college they have attended since graduating from high school.
- 2. Current term is their first at ECC after high school graduation. However if it is the Fall term and the student attended the college in the summer of that year then they are still considered 'first time'.
- 3. The student is enrolled in a program that will lead to an award of a certificate or a degree.



2.3. Dual Credit

Headcount Credits

	22/SU	21/SU	+/- DIFF	% DIFF
Bourbon	0	0	0	No data
Union	0	0	0	No data
Washington	0	0	0	No data
Steelville	0	0	0	No data
Owensville	0	0	0	No data
New Haven	0	0	0	No data
Rolla	0	0	0	No data
Newburg	0	0	0	No data
Sullivan	0	0	0	No data
Borgia	0	0	0	No data
St. Clair	0	0	0	No data
Belle	0	0	0	No data
Cuba	0	0	0	No data
Online	0	0	0	No data
Linn	0	0	0	No data
Pacific	0	0	0	No data
Vienna	0	0	0	No data
Dual Tech Credit	0	0	0	No data
Total	0	0	0	No data

	22/SU	21/SU	+/- DIFF	% DIFF
Bourbon	0	0	0	No data
Union	0	0	0	No data
Washington	0	0	0	No data
Steelville	0	0	0	No data
Owensville	0	0	0	No data
New Haven	0	0	0	No data
Rolla	0	0	0	No data
Newburg	0	0	0	No data
Sullivan	0	0	0	No data
Borgia	0	0	0	No data
St. Clair	0	0	0	No data
Belle	0	0	0	No data
Cuba	0	0	0	No data
Online	0	0	0	No data
Linn	0	0	0	No data
Pacific	0	0	0	No data
Vienna	0	0	0	No data
Dual Tech Credit	0	0	0	No data
Total	0	0	0	No data



3. Locations

3.1. Distance Learning

Headcount Credits

	22/SU	21/SU	+/- DIFF	% DIFF		22/SU	21/SU	+/- DIFF	% DIFF
Web Online	500	571	-71	-12.4%	Web Online	2323	2698	-375	-13.9%
Web Hybrid	22	14	8	57.1%	Web Hybrid	79	42	37	88.1%
Web Enhanced	0	0	0		Web Enhanced	0	0	0	No data
ITV	0	0	0	No data	ITV	0	0	0	No data

ITV: Instructional Television.

3.2. Campus Enrollment - With ITV Enrollment Data

Headcount Credits

	22/SU	21/SU	+/- DIFF	% DIFF		22/SU	21/SU	+/- DIFF	% DIFF
Sullivan	0	0	0	No data	Sullivan	0	0	0	No data
Washington	0	0	0	No data	Washington	0	0	0	No data
Rolla	76	51	25	49.0%	Rolla	262	207	56	26.8%
Main Campus	93	133	-40	-30.1%	Main Campus	345	440	-96	-21.7%

3.3. Student Location

Headcount

	In district	Out of District	Out of State	International
22/SU	340	256	3	1
21/SU	394	263	3	3
+/- DIFF	-54	-7	0	-2
% DIFF	-13.7%	-2.7%	0.0%	-66.7%



4. Programs

4.1. Programs

Headcount

	AA	AAT	AFA	AAS	AS	AC	SP	Visiting Student I	Non Degree	Unkn
22/SU	331	33	6	107	17	21	10	40	15	0
21/SU	332	26	14	116	15	24	5	62	20	0
+/- DIFF	-1	7	-8	-9	2	-3	5	-22	-5	0
% DIFF	-0.3%	26.9%	-57.1%	-7.8%	13.3%	-12.5%	100.0%	-35.5%	-25.0%	No data

Students classed as preadvisement are included in the unknown count.

As a student can be enrolled in <u>more than one</u> program at any time, all active programs are counted for a student. Unkn = Unknown; SP = Certificates of Specialization; AC = Certificates of Achievement

4.2. Majors

Headcount

	General	Career / Technical	Other
22/SU	387	138	114
21/SU	387	145	154
+/- DIFF	0	-7	-40
% DIFF	0.0%	-4.8%	-26.0%

As a student can be enrolled in more than one program at any time, all active programs are counted for a student.

4.3. Top 10 Programs

Headcount

	22/SU
Associate of Arts	331
Education	34
Radiological Technology	21
Transfer Engineering	17
Paramedic Technology	16
Culinary Arts	14
Industrial Engineering Tech	12
Medical Assistant	9
Computer Information System	8



5. Student Demographics

5.1. Student Class

Headcount Credits

	Freshman	Sophomore	Other		Freshman	Sophomore	Other
22/SU	291	268	41	22/SU	1344	1286	178
21/SU	336	278	49	21/SU	1598	1341	184
+/- DIFF	-45	-10	-8	+/- DIFF	-253	-54	-6
% DIFF	-13.4%	-3.6%	-16.3%	% DIFF	-15.8%	-4.1%	-3.5%

Freshman: Less than 30 accumulated credit hours Sophomore: Between 30 and 69 credit hours inclusively Other: More than 69 accumulated credit hours

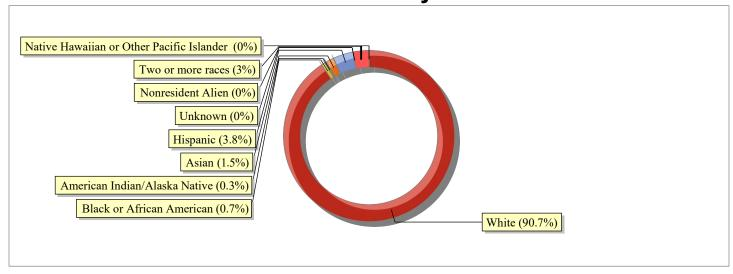
5.2. Ethnicity

Headcount

	22/SU	21/SU	+/- DIFF	% DIFF
White	544	602	-58	-9.6%
Black or African American	4	4	0	0.0%
American Indian/Alaska Native	2	3	-1	-33.3%
Asian	9	8	1	12.5%
Hispanic	23	20	3	15.0%
Two or more races	18	13	5	38.5%
Native Hawaiian or Other Pacific Islander	0	3	-3	-100.0%
Nonresident Alien	0	2	-2	-100.0%
Unknown	0	8	-8	-100.0%

Race/Ethnicity are now being reported using new U.S. Department of Education categories

% Ethnicity



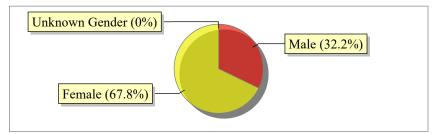


5.3. Male and Female

Headcount

	Male	Female	Unknown Gender
22/SU	193	407	0
21/SU	216	447	0
+/- DIFF	-23	-40	0
% DIFF	-10.6%	-8.9%	No data

% Gender

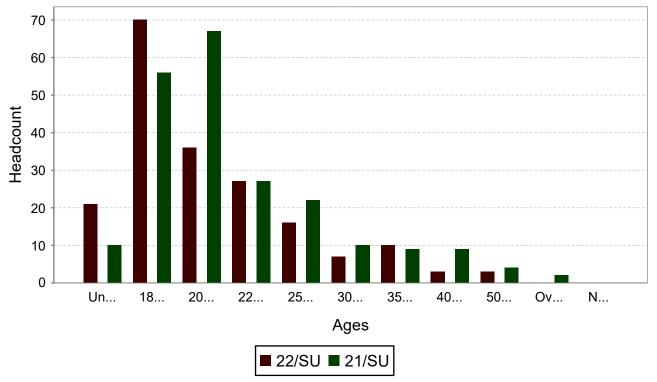


5.4. Male Age Ranges Headcount

	Under 18	18 - 19	20 - 21	22 - 24	25 - 29	30 - 34	35 - 39	40 - 49	50 - 64	Over 64	Not Known
22/SU	21	70	36	27	16	7	10	3	3	0	0
21/SU	10	56	67	27	22	10	9	9	4	2	0
+/- DIFF	11	14	-31	0	-6	-3	1	-6	-1	-2	0
% DIFF	110.0%	25.0%	-46.3%	0.0%	-27.3%	-30.0%	11.1%	-66.7%	-25.0%	-100.0%	No data

Mean Male Age: 22





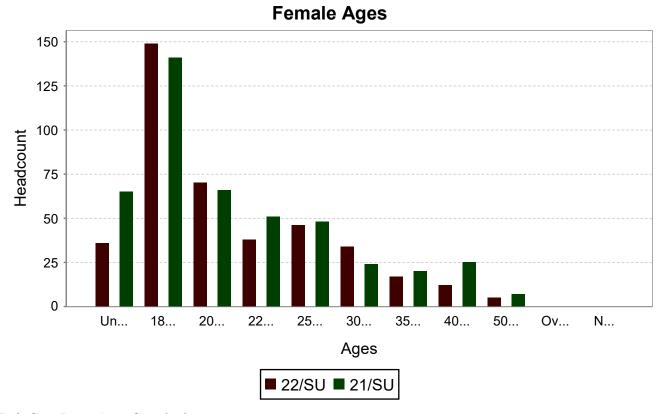


5.5. Female Age Ranges

Female Ages

	Under 18	18 - 19	20 - 21	22 - 24	25 - 29	30 - 34	35 - 39	40 - 49	50 - 64	Over 64	Not Known
22/SU	36	149	70	38	46	34	17	12	5	0	0
21/SU	65	141	66	51	48	24	20	25	7	0	0
+/- DIFF	-29	8	4	-13	-2	10	-3	-13	-2	0	0
% DIFF	-44.6%	5.7%	6.1%	-25.5%	-4.2%	41.7%	-15.0%	-52.0%	-28.6%	No data	No data

Mean Female Age: 23



5.6. Student Age Statistics

Mean Student Age: 23